





# Human Resource and Skill Requirements in the Education and Skill Development Sector

(2013-17, 2017-22)





This report is prepared by KPMG Advisory Services Pvt Ltd (KASPL).

KPMG is a global network of professional service firms offering Audit, Tax and Advisory services with presence in 152 countries and a combined strength of nearly 145,000 people. In India, the firm provides services to Government, Indian and International companies through offices in Mumbai, Delhi, Chandigarh, Bangalore, Hyderabad, Chennai, Pune, Kolkata, Kochi and Ahmedabad.

KPMG is one of the first professional services firms to align its services and professionals along industry verticals developing an intensive understanding of different industries, providing clients with an informed view on specific issues and a tailored service response. KPMG is the first advisory firm to establish a Centre of Excellence in Education in India providing holistic support in funding, structuring and consulting solutions across strategy, process, people and technology in the sector.

### **Narayanan Ramaswamy**

Head – Education Advisory KPMG India

(+91) 44 3914 5208

Email: narayananr@kpmg.com

## Madhavan Vilvarayanallur

Director – Education Advisory, KPMG India (+91) 44 39145286

Email: vmadhavan@kpmg.com

### **Gauray Kumar**

Associate Director – Education Advisory, KPMG India (+91) 124 3345203

Email: gauravkumar1@kpmg.com

### Disclaimer

NSDC engaged KPMG (KPMG Advisory Services Pvt. Ltd.) to prepare this report, which is based on independent research and analysis done by KPMG. This report is not based on, or derived from, any other report or research paper. Any similarity with any other paper may purely be a coincidence.

All rights reserved. All copyright in this report and related works is solely and exclusively owned by NSDC. The same may not be reproduced, wholly or in part in any material form (including photocopying or storing it in any medium by electronic means and whether or not transiently or incidentally to some other use of this presentation), modified or in any manner communicated to any third party except with the written approval of NSDC.

This report is for information purposes only. While due care has been taken during the compilation of this report to ensure that the information is accurate to the best of KPMG's and NSDC's knowledge and belief, the content is not to be construed in any manner whatsoever as a substitute for professional advice.

KPMG and NSDC neither recommend nor endorse any specific products or services that may have been mentioned in this report and nor do they assume any liability or responsibility for the outcome of decisions taken as a result of any reliance placed in this report.

Neither KPMG nor NSDC shall be liable for any direct or indirect damages that may arise due to any act or omission on the part of the user due to any reliance placed or guidance taken from any portion of this report.

## Acknowledgement

We are grateful to the Government of India and its various departments, State Governments, Industry Associations, Sector Skill Councils, Skill Training Institutions, Academia and NGOs, for their contribution towards the successful completion of the Sector Skill Gap study (2013-2017, 2017-2022).

We would like to thank all NSDC's industry and training partners for their active participation. The success of the study has been possible through their collaborative efforts.

In addition, we convey our gratitude to all those who have, in some way or other, contributed towards the successful completion of this study.

## **Executive Summary**

**Industry Overview** 

Indian education and skill development industry grew at an average rate of 13% in the last four years from over Rs. 1.21 trillion in 2008 to over Rs. 2.35 trillion in 2012

## **Key Growth Drivers**

## School education sub-segment -

- Increasing government impetus in successive five year plans
- Rising disposable income of Indian population
- Increase in population in the target age groups
- Increasing private sector participation

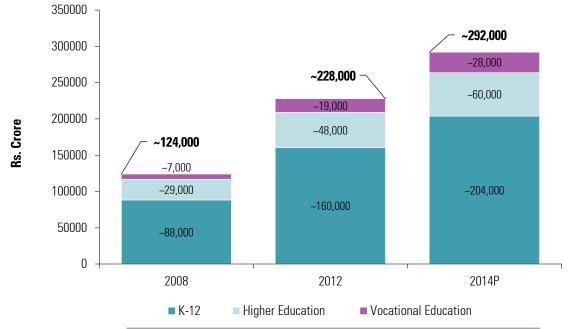
## High education sub-segment -

- Increasing private sector participation
- Increasing Population in the age group of 15-24 years
- Policy drive to improve gross enrolment ratio in higher education institutes

### **Vocational education sub-segment –**

- Increasing absorption of dropouts from mainstream education who are seeking a career or skill upgrade
- Increasing awareness amongst Indian employers and population
- Increasing private sector participation

### Market size of Education and Skill Development sub-segments (in Rs. crore)



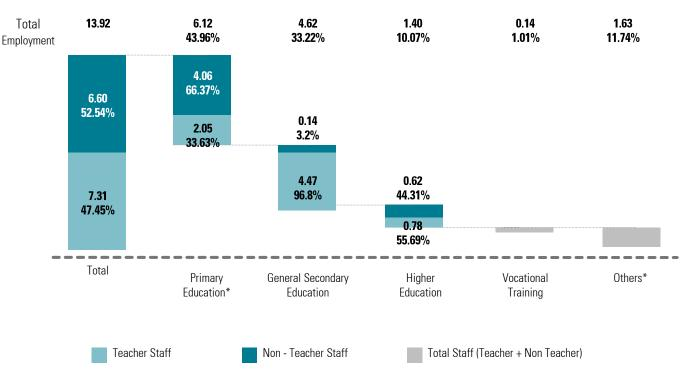
CAGR (2008-14)	
K-12	13%
Higher Education	11%
Vocational Education	22%
Overall	13%

Sources: KPMG in India analysis

## **Demographic and workforce characteristics**

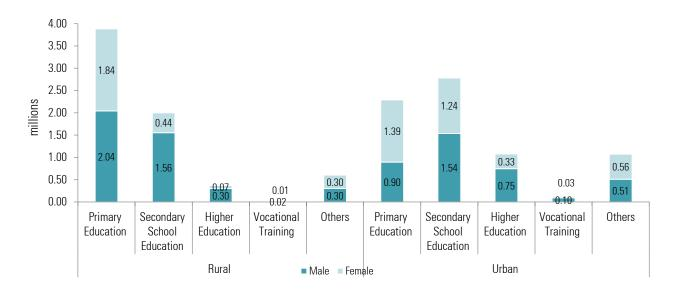
## **Employment by sub-sectors and gender**

## Distribution of employment across sub sectors (as of 2011-12) in millions



Source: NSSO 66th Round, 2011 – 12 and KPMG in India analysis

### **Gender distribution of workforce (as of 2011-12)**



Source: NSSO 66th Round, 2011 – 12 and KPMG in India analysis

## **Demographic and workforce characteristics**

## **Employment by sub-sectors and gender**

### **School education**

Of the total 1.07 crore persons employed in the school education sector, about 67 lakh are employed as teachers.

### Trends in teacher employment in school education



Source: Historical Statistics in School Education, MHRD & KPMG in India analysis

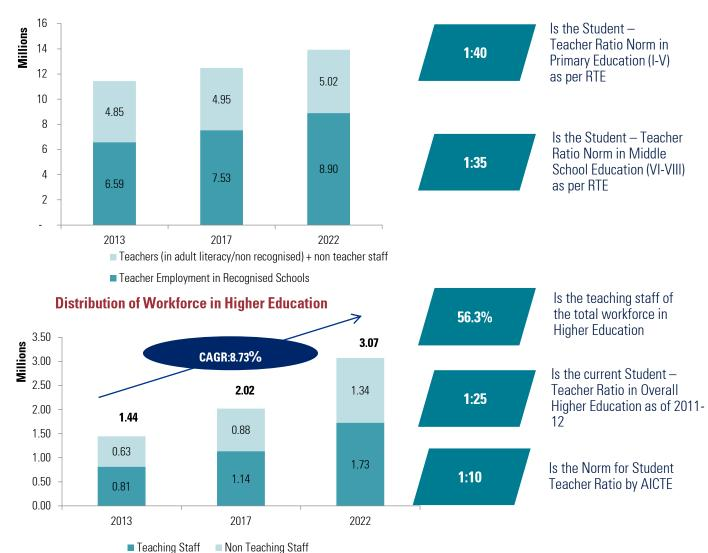
## Number of teachers (as of 2011-12) as per school category



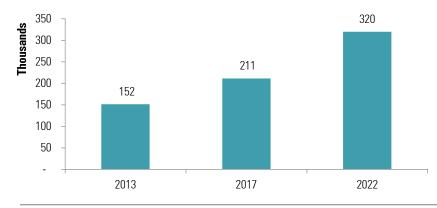
Source: DISE Data, Analytical Tables 2011-12

## Incremental human resource requirements (2013-17, 2017-22) and skill gaps Employment Growth Projections

### **Distribution of Workforce in School Education**



## Workforce Requirement in Vocational Training (Teacher and Non Teacher)

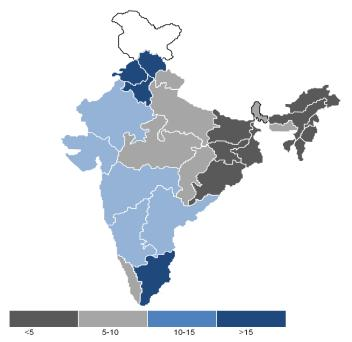


## **Training Infrastructure**

- Addressing the imbalances and the increased demand for quality teachers in the country, the government established the National Council of Teacher Education (NCTE) with the twin strategy to (a) prepare teachers for the school system (pre-service training) and (b) improve the capacity of existing school teachers (in-service training).
- There is a large network of government owned teacher training institutes (TTIs) which provide in service training. The NCERT along with its six regional instates of education prepares a host of modules for various teacher training courses and also undertakes specific programs for teacher educators. Similarly, there are State Councils of Educational Research and Training (SCERT) to serve the purpose. Following table gives a list of institutes that offer various programs in teachers' education.

Institute	Programme	
Cluster Resource Center	In — service education	
Block Resource Center	In — service education	
District Institute of Education	D.Ed. (Elementary School)	
State Council of Education Research and Training	D.Ed + Pre- School Teacher Education	
Private Institutes affiliated to SCERT	D.Ed + Pre- School Teacher Education	
Institutes of Advanced Studies in Education	B.Ed, M.Ed, M.Phil and PhD in Education	

## Seat Intake Capacity (per 10,000 persons) in Teacher Training Institutes



Number of Seats per 10,000 persons for Teacher Education (D.Ed + B.Ed + M.Ed)

- The intake capacity of these institutes offering teacher education and training is 12.95 lakh provided by more than 16000 institutes (including both government and private offering range of programs from certificate courses to PhD in Education).
- The exhibit below gives an overview of the seat capacity across various states that offer teacher's education programs (including Diploma, Bachelors and Masters in Education). Tamil Nadu and Haryana have the largest capacity offering 28.93 and 30.18 seats for teacher education per 10,000 persons. States like Orissa, West Bengal, Meghalaya and Other North East States have a capacity of less than 5 seats in teacher education per 10,000 persons.

## Select recommendations & implications

Recommendation	Implications	
Provide long term benefits and recognition to teachers and improve overall work benefits	<ul> <li>Launch a national level marketing campaign to restore the pride of the teaching profession by highlighting the job satisfaction, the work benefits including paid vacation, work timings and career path</li> <li>Revamp the teacher training (pre service and in service) to include latest pedagogical methodologies and quality assurance techniques</li> <li>Highly structured incentive schemes which take technical competency, teaching assessment, student perspectives, soft skill competencies into consideration and based on the rating monetary perks are provided</li> <li>Division of institutions in tiers based on prestige and opportunity for teachers and developing bands within the tiers to provide career progression incentives</li> <li>Based on assessments teachers are provided with a three-year improvement plan where they can work on their areas of development and leverage their strengths</li> </ul>	
Curriculum development, training and assessment of teachers in needed to ensure quality	<ul> <li>Stringent screening of candidates who take the TET will ensure that only the best candidates get through</li> <li>A more comprehensive and coherent curriculum that encompass the latest development and interdisciplinarity is needed</li> <li>M.Ed programe should be a two-year programme with sufficient provisions to branch out into curriculum studies, pedagogic studies, policy, finance and foundational studies</li> <li>Quality of teacher assessment needs to improve. A pre-service teacher education programme to test the aptitude of the candidates on qualitative parameters as well such as attitude towards children, values, disposition, habits and communication skills is important</li> <li>Need to have a national level academic body for periodic assessment of teacher education programmes both pre and in service, continuos update of curriculum with changing needs and development of faculty for teacher educators</li> </ul>	
Consider policy level changes in providing for faculty positions drawn from non PhD backgrounds	and administrative positions in universities and colleges. Such faculty should be selected from a pool of exceptional industry experienced professionals with 15 to 20 years of work	
Improve the overall perception of vocational education and offer incentives for trainers	<ul> <li>Developing training institutes with industry infrastructure that will ease the investment needed from educational institutions particularly for technical education and VE</li> <li>Structured programs for teacher training particularly in the VE sector that requires industry exposure</li> <li>Norms that take softer skills into consideration for certifying teachers. Soft skill training is essential for teachers and would vastly improve the productivity of the sector</li> <li>Technical training requires practical industry exposure. REEMAP has tied up with industrial organizations to provide teacher training through practical exposure. Increasingly, governments must realize that going for the typical L1 tender in this space will not get quality. In this context, schemes which allow cost structure based contracts are a good strategy to delivery quality training</li> </ul>	

## **Table of Contents - Detailed Report**

S. No	Section	Page
1.	Context and approach	6
2.	Industry classification	8
3.	Industry overview	11
3.1	Introduction	12
3.2	Sub-segments	13
3.3	Value chain	14
3.4	Market size	15
3.5	State wise projects and investments	16
4.	School education sub-segment	17
4.1	Introduction	18
4.2	Growth drivers	19
4.3	Emerging trends	20
5.	Higher education sub-segment	21
5.1	Introduction	22
5.2	Segmentation by field and geography	23
5.3	Growth drivers	26
5.4	Emerging trends	27
6.	Vocational training sub-segment	28
6.1	Introduction	29
6.2	Growth drivers	30
6.3	Emerging trends	31

## **Table of Contents - Detailed Report**

S. No	Section	Page
8.	Demography and workforce characteristics	32
8.1	Employment by sub-sectors and gender	33
9.	Government policies	37
9.1	Policy level initiatives by the center	38
9.2	State-wise policy level initiatives	40
10.	Incremental human resource requirements (2013-17, 2017-22)	43
10.1	Estimation of student growth	44
10.2	Future employment structure — school education	
10.3	Future employment structure — vocational training	47
10.4	Job roles	48
11.	Training infrastructure	
12.	Challenges and SWOT analysis	51
12.1	School education	52
12.2	Higher education	53
12.3	SWOT analysis	54
13.	Recommendations for stakeholders	55

## **Abbreviations**

AICTE	All India Council for Technical Education	
ASER	Annual Status of Education Report	
B.Ed	Bachelor of Education	
CCE	Continuous and comprehensive evaluation	
CIE	Central Institute of Education	
CSR	Corporate social responsibility	
СТЕТ	Central Teacher Eligibility Test.	
D.Ed	Diploma in Education	
DGET	Directorate General of Employment & Training	
DISE	District Information System for Education	
DPEP	District Primary Education Programme	
FTT	Full time teachers	
GER	Gross Enrollment Ratio	
IB	International Baccalaureate	
ICSE	Indian Certificate of Secondary Education	
ICT	Information and communications technology	
INR	Indian Rupee	
ITC	Industrial Training Centre	
ITI	Industrial training institute	
KV	Kendriya Vidyalaya	
MBA	Masters in Business Administration	
MBBS	Bachelor of Medicine	
мсі	Medical Council of India	
M.Ed	Masters in Education	
MHRD	Ministry of Human Resource Development	
моос	Massive Open Online Course	

## **Abbreviations**

MOSPI	Ministry of Statistics and Programme Implementation	
M.Phil	Master of Philosophy	
NAAC	National Assessment and Accreditation Council	
NCTE	National Council for Teacher Education	
NSDA	National Skill Development Agency	
NSDC	National Skill Development Corporation	
NSQF	National Skills Qualification Framework	
PGT	Post Graduate Teacher	
PhD	Doctor of Philosophy	
PISA	Programme for International Student Assessment	
RMSA	Rashtriya Madhyamik Siksha Abhijan	
RTE	Right To Education	
RUSA	Rashtriya Ucchatar Shiksha Abhiyan	
SDC	Skill Development Centers	
SSA	Sarva Shiksha Abhiyan	
SSC	Sector Skill Council	
STAR	Standard Training Assessment and Reward	
TET	Teacher Eligibility Test	
TGT	Trained Graduate Teacher	
UGC	University Grants Commission	
VE	Vocational Education	

## Context and approach

## NSDC had conducted sector-wise skill gap studies for 19 high priority sectors in 2008-09. KPMG has been engaged as a consultant to help evaluate the skill gap across 25 sectors and develop actionable recommendations for its stakeholders. **Brief** Mandate includes sector and sub-sector level analysis, demand-supply projection, estimation of background incremental man-power requirement between 2013-2017 and 2017-2022, identification of keyemployment clusters, and SWOT analysis of each sector Study also aims to take qualitative insights from stakeholders on enablers and challenges for each sector, way forward in terms of specific policy level actionable recommendations, Study led by industry – Sector Skill Councils and a panel of professionals from different subsectors were consulted for their inputs on industry trends, key takeaways in terms of skill requirement, qualitative insights to understand specific interventions required for each sector and to validate the quantitative results and recommendations 6 sectors were added to the list of NSDC priority sectors for studying the skill gaps Updated study also includes Inclusions over Identification of top 20 job-roles in each sector, case studies around good training practices, subthe previous sector level indicators and growth factors study Study also includes understanding of existing training infrastructure, work-force characteristics and employment clusters, Macro economic factors, central and state governments policies and their envisaged impact Synchronisation of the sector wise demand from the district level skill gap studies Recommendations for key stakeholders - Industry, NSDC, Training organizations and Government Environment scans every year till 2015-16 including SWOT analysis for the sector

## Industry classification

## **Sector and sub-sectors as per NIC classification**

NIC Code 85: EDUCATION		
NIC Code 851: Primary Education		
uo on	Pre-primary education (education preceding the first level)	
ucati	Primary education (education at the first level)	
ry Ed	Provision of literacy programmes for adults at primary level	
1. Primary Education	Special education for handicapped students at primary level	
-	Other primary education activities n.e.c	
NIC Code 852: Secondary Education		
ary	This class also includes senior/higher secondary education	
1. General Secondary Education	General school education in the first stage of the secondary level (up to Xth standard) without any special subject pre-requisite	
General Educ	General school education in the second stage of the secondary level (Senior/Higher secondary) giving, in principle, access to higher education level	
<del>-</del>	Special education for handicapped students at first stage or second stage of secondary level	
2. Technical and Vocational Secondary Education	This class includes programmes that emphasize subject-matter specialization and instruction in both theoretical background and practical skills generally associated with present or prospective employment	
2. Technical and cational Seconda Education	Technical and vocational education below the level of higher education except for handicapped	
. Tec ation Ed	Technical and vocational education for handicapped students below	
2 Voc	Professional motor driving school	
	NIC Code 853: Higher Education	
	Higher education in science, commerce, humanity and fine arts leading to a university degree or equivalent	
1. Higher Education	Higher education in engineering / other technical courses leading to a university degree or equivalent	
er Ec	Higher education in management courses leading to a degree or equivalent	
High	Higher education in law leading to a degree or equivalent	
<del></del>	Higher education in other professional/ vocational courses leading to a degree or equivalent	

Sources: National Industrial Classification 2008, Central Statistical Organisation, Ministry of Statistics and Programme Implementation, Government of India

## **Sector and sub-sectors as per NIC classification**

NIC Code 854: Other Education		
Sport	This class includes the provision of instruction in athletic activities such as baseball, basketball, cricket, football, gymnastics, swimming etc	
Cultural Education	This includes instruction in the arts, drama and music. Units giving this type of instructions might be named "schools", "studios", "classes" etc. They provide formally organized diploma, baccalaureate or graduate degree instruction, mainly for hobby, recreational or self development purposes, but such instruction does not lead to a professional	
	This class includes the offering or providing of instruction and specialized training, generally for adults and not comparable to the general education in groups 851-853	
ation	This class excludes:	
This class excludes:  adult literacy programmes see 8510  general secondary education, see 8521		
		0
	higher education, see 8530	
NIC Code 855: Education Support Services		
Education Support Services	This class includes the provision of non-instructional services that support educational processes or systems such as educational consulting, guidance counseling services, testing evaluation services etc	

Sources: National Industrial Classification 2008, Central Statistical Organisation, Ministry of Statistics and Programme Implementation, Government of India

## **Industry overview**

1

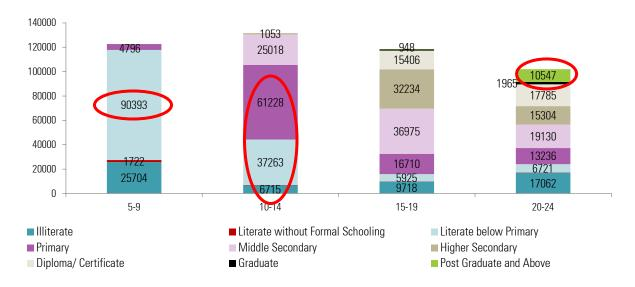
- India has the largest population in the world in the age group of 0-24 years (~600 million)
- About 60% of this population is in the age group of 0-14 years (K12 segment)
- Enhancing access and reach of education is critical to meet the rising demand

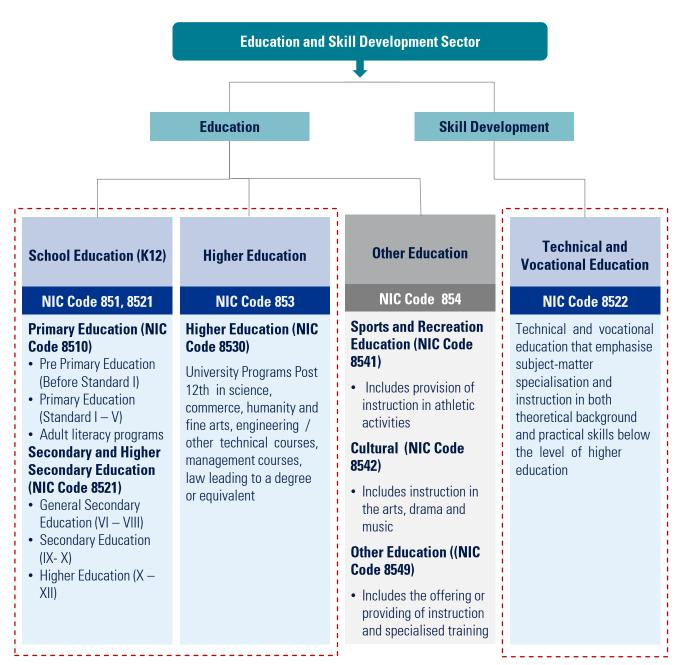
2

- With an expected population of 1.4 billion in 2022; India will have ~63% individuals in the working age group (15-59 years)
- Enhancing the pool of skilled labor is critical for the economic growth of the nation

Educational attainment profile of Indian population — articulating the deficit		
Age Group (years)	Comment	
5 - 9	Over 96% of the population were either illiterate or had not completed primary school	
10 - 14	About 75% of the population had not progressed beyond primary schooling	
15 - 19	Over 85% of the population had not progressed beyond higher secondary schooling	
20 - 24	Only 2% of the population are graduates or above	

## Education attainment by population under each age group (as of 2009-10)





<sup>\*</sup> The highlighted subsectors cover approximately 88.26% of the total teachers employed in the education and skill development industry of India (as per NSSO 2011-12). Hence these have been covered in the report.

Sources: National Industrial Classification 2008, Central Statistical Organisation, Ministry of Statistics and Programme Implementation, Government of India and KPMG in analysis

## Industry overview Value chain

1 Curriculum



Planning for instructional content and methods for evaluation of students. Curriculum is usually developed by the regulatory bodies, be it the centre or state boards for school education or the universities for higher education. In India, curriculum for unregulated institutes such as the private vocational training is designed by the institutes themselves.

2 Content



Content development is closely linked to curriculum. It includes, development of syllabus, subject, course material, exam patterns, etc. The regulatory authorities in school education usually develop the content which could be used a guidance for further customization by the schools.

3 Delivery



Teaching the course to the student using appropriate delivery modes such as use of technology, on-field study, interactive discussions, etc. For higher education, offering exchange programs and research assignments are among other ways.

4 Assessment



Assessment includes conducting examinations and evaluating the performance of the students through various ways. This could include, school or national level examinations on an annual basis, or quarterly practical and theory assessment of higher education students.

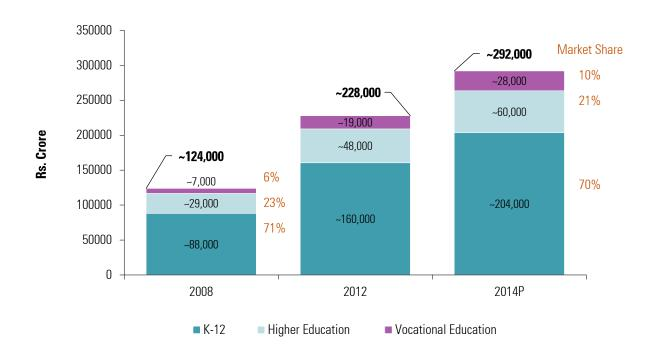
5 Certification

Upon successful completion of the program, students are certified by affiliated boards or universities

## Although there is a universal value chain for the entire sector, the institutional framework across the value chain may differ amongst the sub sectors.

- School and higher education fall under the purview of the Ministry of Human Resource Development
- Schooling is regulated by the State Boards, ICSE, CBSE and other International Boards as relevant
- Higher education institutes are governed by a single body called University Grants Commission (UGC)
- Non-regulated channels are the pre-schools, day cares which form a relatively small part of the education sector
- Vocational education and training falls under both regulated (ITIs/ ITCs under Ministry of Labour, Polytechnics under MHRD) as well as unregulated segments (private training schools)

### Market size of Education and Skill Development sub-segments (in Rs. crore)



The Indian education and skill development industry<sup>1</sup> grew at an average rate of 13% in the last four years from over Rs. 1.21 trillion in 2008 to over Rs. 2.35 trillion in 2012

Source: 'Education Sector in India: A Snap Shot' KPMG Presentation at MIT Enterprise Forum

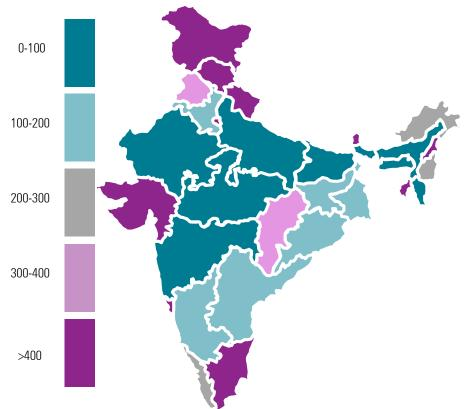
CAGR (2008-14)		
K-12	13%	
Higher Education	11%	
Vocational Education	22%	
Overall	13%	

1Definition of market size: It includes the tuition fee for each segment of the industry. For Schooling it also covers the fees spent on textbooks and multimedia used in classroom teaching. The market size of colleges/ higher education includes the tuition fee for courses in engineering, medical and MBA streams

## **Industry overview**

## State wise projects and investments

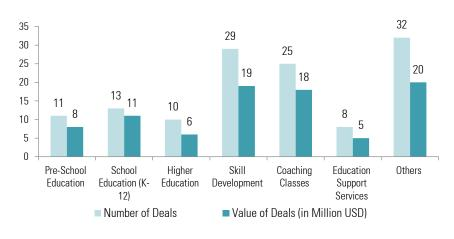
## Capital expenditure by state governments on education, sports & culture in INR per person in student age group (0-24 years) in 2013-14



- In 2013-14, the total state capital expenditure on education was INR 110894 million
- Of this, Tamil Nadu had the highest share in the expenditure of about 12%, followed by Uttar Pradesh with a contribution of 8.67% and Gujarat with 6.67% respectively.
- However, in terms of per student investment in education; Sikkim and Goa spent more than INR 2000.
   Tamil Nadu spent about INR 726 per student in education.
   States such as Rajasthan and Madhya Pradesh spent as low as INR 37 and INR 40 respectively.

Source: State Budget Finances, Budgeted Estimates (2013-14), RBI

## Number and value of private equity deals in education & skill development from 2009-14



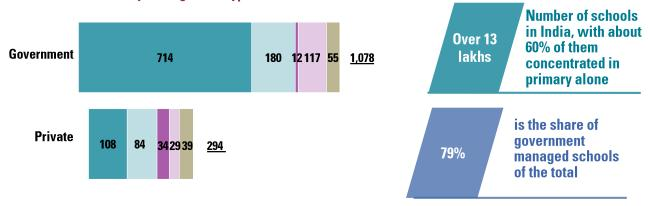
- During the last five years (from 2009 to March 2014), the number of private equity deals in education and skill development sector has valued at USD 87 million (INR 522 Crore)
- Of these, the maximum deals in both number and value are in the vocational training sector, followed by coaching classes

Source: ISI Emerging Markets

## School education sub-segment

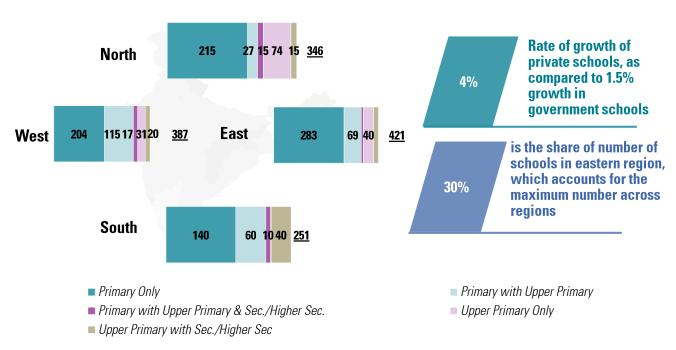
## School education sub-segment Introduction

### Number of schools by management type ('000) as of 2011-12



- The number of schools for K-12 has increased from 12.4 lakh in 2007-08 to 13.71 lakh in 2011-12, growing at an average rate of 2.03% during the 5 years
- The privately managed schools have increased at a higher rate of 4.04% as against the government managed schools at 1.52%; there by increasing their share to 21% in 2011-12 from 19% in 2007-08
- Although, more than 65% of the schools in 2007-08 were offering only primary education, their share has
  decreased to 59% in 2011-12. There has been an increasing preference towards integrated schools offering
  primary, middle, secondary and higher secondary curriculum

### Number of schools in each zone ('000)



Source: Analytical Report 2011-12, District Information System for Education

## **School education sub-segment**

## **Growth drivers**

- Increasing government impetus in successive five year plans
  - Expansion of Sarva Shiksha Abhiyan as the vehicle of universal elementary education;
  - Extension of the Mid-Day Meal Scheme and Enactment of the RTE Act, 2009;
  - Establishment of the Rashtriya
     Madhyamik Shiksha Abhiyan (RMSA) to enhance access to secondary school education

 Rising disposable income of Indian population -Number of households earning an annual income of Rs. 2-5 lakh is expected to

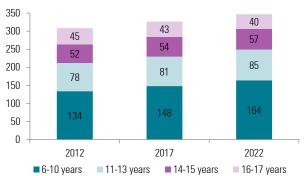
increase 8 times by 2025

**Demand** 

Supply

Increasing private sector
 participation - Share of the privately
 managed schools has increased from
 19% in 2007-08 to 21% in 2011-12,
 and is growing at a faster rate than
 government managed schools

## Student age group wise population (in million)



Source: Census 2001 and 2011, Historical Annual Time Series on School Education from 2006-07 to 2010-11, Department of School Education and Literacy, Ministry of Human Resource Development and KPMG in India analysis  Increase in population in the target age groups - Number of people in the age group 6-17 will increase from 308 million in 2012 to 346 million in 2022

## Percent of households in various income groups



Income Group	Annual spending capacity on School Education (in Rs.)
> 10 Lakh	1 Lakh
5-10 Lakh	50,000
2-5 Lakh	25,000
90,000 - 2 Lakh	9,000
< 90,000	3,600

## School education sub-segment Emerging trend

Overall Model/ Policy/ Ecosystem

- Huge demand in urban micro markets is driving private sector interest in schooling
- Private professional management companies are interested in acquisition/ setup of school chains
- Benchmarking studies such as PISA (international) and ASER (Indian) are putting the spotlight on quality of schooling education and its need to improve

## Curriculum, Assessment and Certification

- International boards like IB (about 3.5 times in sine 2006) have increased supply for the upper middle class with global aspirations
- Impact of CCE CBSE system has led many school administrators and teachers to undergo re-skilling and adaptation to new assessment patterns

### Content

## nn romn u unnn ro

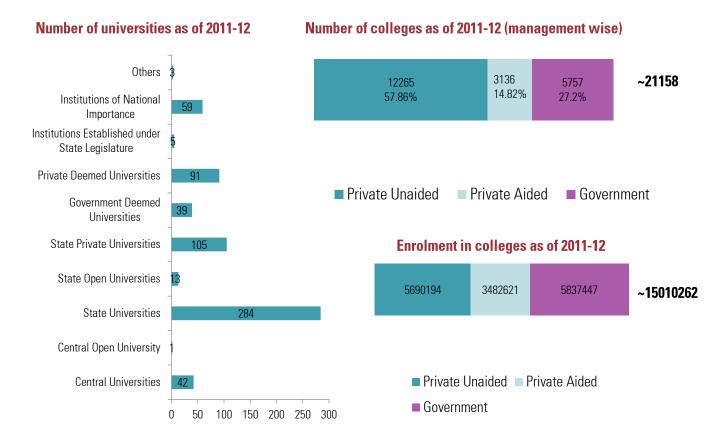
- Many new players from diverse backgrounds such as media, internet companies, mobile phone platform providers etc. could look at adjacencies in the schooling content space
- Content creators and allied manpower roles could become increasingly important as the sector increasingly moves towards more interactive and engaging content across multiple delivery channels

## **Delivery**

- Increased adoption of ICT and Multimedia tools in private and public schools alike
- Huge future potential for 'informal' learning and flipped classroom models that could have implications for manpower requirements and skills in the sector

## Introduction

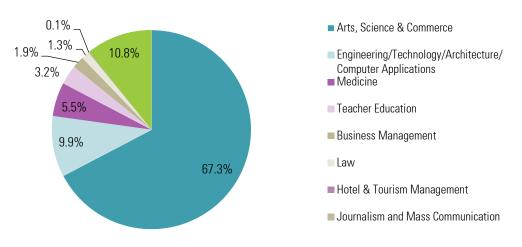
- The higher education system consists of central universities, state universities, deemed universities, Institutions
  established under state legislations, institutes of national importance established by central legislation and
  agriculture, veterinary, medical including Ayurveda and open universities.
- The University Grants Commission (UGC) is the apex body which looks after the higher education system in the country. The technical education system covers courses in engineering, technology, architecture, pharmacy, etc. and caters to programmes at the undergraduate, post graduate and research levels. The All India Council for Technical Education (AICTE) is the statutory body for the planning and co-ordination for the development of technical education system.
- By 2007, the Indian higher education system has grown to be the largest in the world with 378 universities, 8064 colleges and faculty strength of 0.492 million and an estimated enrolment of 14 million students.
- As of 2011-12, there are 642 universities in India comprising of 284 state universities, 41 central, 59 institutes of national importance established under the central legislator and among others. Apart from these, there about 30,000 colleges and polytechnics that offers a range of programs including certificate courses, diplomas, degrees in various fields of arts, science, humanities and others.



Source: All India Higher Education Survey, 2011-12, MHRD

## Segmentation by field and geography

## Segmentation of India's over 22,000 colleges by fields of study\*

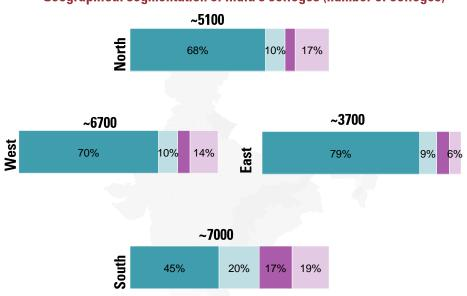


Source: All India Higher Education Survey, 2010-11, MHRD

Over\* 30,000

colleges in India offering degree, doctoral, diploma and certificate programs across many streams

## Geographical segmentation of India's colleges (number of colleges)



<sup>\*</sup> As per data of MHRD 2010-11, there is segmentation of colleges based on subjects . According to this data there are 22000 colleges. However, as per 2012-13 MHRD data for higher education - the preliminary release of the All India Higher Education Survey indicates 30000

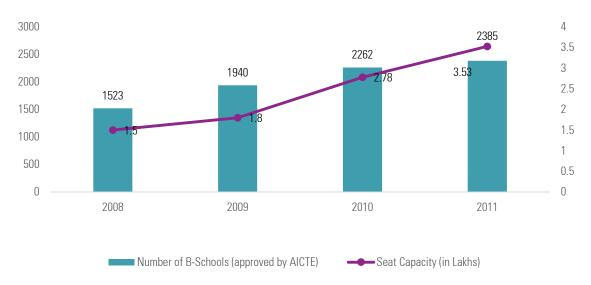
## Segmentation by field and geography

## The higher education sector has witnessed an increased demand for B-Schools in the last decade

16% growth in the number AICTE affiliated business schools from 1,149 colleges in 2007 to 2,385 colleges in 2011

18% of the business schools are autonomous institutes (not affiliated to AICTE or are deemed by UGC)

## Number of AICTE approved B – schools in India with seat capacity



Source: All India Council of Technical Education

- Around 3,500-4,000 business schools currently operate in India, offering over 4 lakh seats. With the increasing demand for MBA education, the number of institutes has increased manifold in the country. Since 1988, the number of business schools has grown by more than 16 times as of 2010.
- Of the total business schools operating in the country, it is estimated that around 82 per cent are either affiliated to AICTE or state universities in India. The remaining 18 per cent constitutes of autonomous institutes, (which account for 17 per cent and are majorly private colleges not affiliated to AICTE or any other university), while 1 per cent are universities which are declared deemed by UGC.
- For the colleges that are affiliated with universities, the curriculum and the fees structure are regulated by the university and the college actually has very little autonomy. Deemed universities like Narsee Monji Institute of Management Studies, etc are approved by UGC to confer the certificate of Post Graduate Diploma in Management to the students of the college. However, the autonomous institutes do not adhere to guidelines laid down by AICTE. Some of the autonomous institutes which are not approved by AICTE are Indian School of Business-Hyderabad

## Segmentation by field and geography

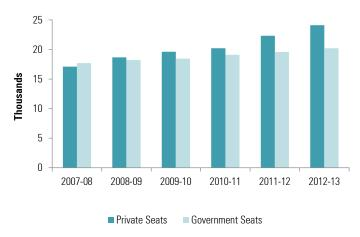
## Number of engineering institutes approved by AICTE and intake capacity



■ Sanctioned Intake Capacity (in '000)

Source: All India Council of Technical Education

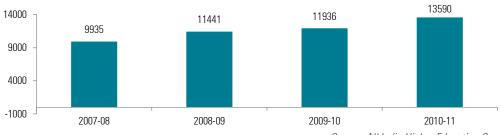
## Total number of government and private seats for medical education



Source: Medical Council of India

- There are around 3,500-4,000 engineering colleges currently operating in India, offering around 15 lakh seats. The number of colleges approved by AICTE have increased over the last 3 years, reaching around 3,393 and registering a CAGR of 12 per cent; the sanctioned intake increasing at a CAGR of 21 per cent, reaching a total capacity of 14.82 lakh.
- In India, the top six states (according to intake and quality of education) namely, Maharashtra, Andhra Pradesh, Tamil Nadu, Karnataka, Madhya Pradesh and Uttar Pradesh account for almost 65 per cent of the total intake across engineering colleges.
- Private players are allowed to open medical colleges in India provided that they are run by a trust, a society or a non-profit organization. Further, a medical college and a teaching hospital will have to be owned by the same entity. These private players will have to meet all the specifications in terms of infrastructure, occupancy and staffing for the college to be recognised by the Medical Council of India.
- Currently, private colleges account for about 54 per cent of the total Bachelor in Medicine, Bachelor in Science (MBBS) seats in India. Due to comparatively lower capital requirements in other streams of higher education, the proportions of private colleges are far higher for business schools at 95 percent and for engineering colleges at 80 per cent.

## Number of colleges offering arts, fine arts, social work and science programs



Source: All India Higher Education Survey, 2007-11, MHRD

## Higher education sub-segment Growth driver

## **Supply**

### Increasing government impetus in successive five year plans

- The Central Government Expenditure on Higher Education has increased from 13.54% of the total expenditure on Education (by MHRD) in 2007-08 to 19.98% in 2012-13;
- Rashtriya Uchchatar Shiksha Abhiyan (RUSA) conceptualised in Sept. 2013 would form a major component oh higher education reform in India for the 12th Plan

## Increasing private sector participation

- Between 2010-13, the number of private sector deals in higher education amounted to USD228 million, accounting for 23% of the total deals in the education and skill development sector.
- About 73% of the colleges are managed by private players (i.e. 15,408 colleges of total 21165) as of 2011-12
- With the design of private university models, over 100 private universities has come up in many parts of India in the last decade

## **Demand**

## Policy drive to improve gross enrolment ratio in higher education institutes

- Along with increased number of higher education institutes, the level of enrolment into them has increased four times from 2.75 million in 1980-81 to 11.03 million in 2005-06
- The gross enrolment rates in higher education institutes are expected to reach 16.4 per cent by 2016-17 from 14.4 per cent estimated in 2011-12
- Enrolment in private unaided institutions is estimated to have increased from 16% in 2006-07 to 20% in 2011-12. This is expected to increase in the future driven by various PPP models under consideration

## Increasing Population in the age group of 15-24 years

By 2016, nearly 50 per cent (117 million) of the total population in the educational age group (15-24) would belong to this category

#### Higher education sub-segment Emerging trend

Overall Model/ Policy/ Ecosystem

## aa aaaa u uaaa aa

- Global mobility Increasing affordability and willingness to spend on overseas higher education especially in English speaking countries by students. Faculty are also emigrate, drawn by better prospects for research in developed countries outside India
- Increasing private sector participation in setting up new universities and institutions
- Foreign institutions, in addition to direct recruitment of Indian students, are looking at programmatic collaborations with Indian universities,

Curriculum, Assessment and Certification

## DD COUNTUUNUUU

- Increasing awareness amongst top quality institutions on the importance keeping abreast of industry changes and the need for involving industry inputs while reviewing and updating curriculum
- Policy innovations like meta-universities have potential to increase the breadth of courses that could be on offer, and also allow universities to better realize synergies

Content

## DD OODD UUDD OO

- Pedagogical Innovations like Massive
   Online Open Courses (MOOCs) offered even
   by Ivy League universities are challenging
   the value of content in the education value
   chain
- Content creators and allied manpower roles could become increasingly important as the sector moves towards more interactive and engaging content across delivery platforms

**Delivery** 

## DO DODO UU UU UU OO

 Technology is likely to play an increasingly important role in delivery, accentuated by the fact that there is a severe lack of quality faculty

## Vocational training sub-segment

#### **Vocational training sub-segment**

#### Introduction

Government managed/regulated supply for vocational education has traditionally been the mainstay of the skill development segment until recently

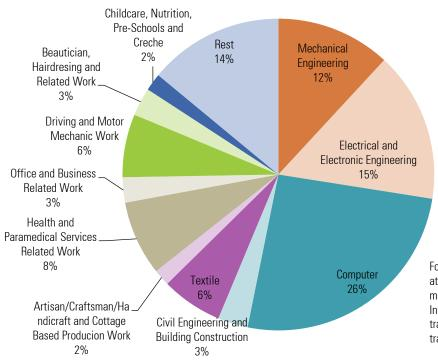
- Over 10,300 ITIs and ITCs in India offering vocational training across a diverse set of trades
- Over 14.6 lakh seating capacity in India for vocational training courses offered by the ITI and ITC framework

#### **Geographical Distribution of ITI/ITC**

Region	Number of ITI/ITCs	Seat Capacity
North	4,755	643,485
South	3,457	443,387
East	794	140,764
West	1,338	241,100
Total	10,344	14,68,736

Source: Indiastat

#### Segmentation of student population receiving formal vocational training — by trade categories



Only **23%** of the population receiving or already received some form of technical education, chose to attend industrial training institutes

An estimated **40-60 lakh** people received formal vocational training in the past year

Formal vocational training includes all those who attended institutes for courses from less than 3 months, 3-5 months, 6 months and more than a year Informal training includes those persons who received training through hereditary, self learning or on the job training.

Source: Status of Education and Vocational Training in India, 66th Round, MOSPI – 2009-10

## Vocational training sub-segment Growth drivers

#### Policy support

 With the passage of the new Companies Bill, there is increased interest amongst corporate to look at spending on skill development initiatives as part of CSR to create shared value

 Increasing absorption of dropouts from mainstream education who are seeking a career or skill upgrade

Demand Supply

Regulatory structure - Unlike the education sector; for profit training institutes can be set up. This, coupled with NSDC initiatives has encouraged, the private sector to aggressively set up institutes within vocational training

#### Increasing private sector participation

- Establishment of NSDC which is spearheading private sector initiatives in skill development, has helped to aggressively set up institutes offering vocational training
- Corporate interest has increased in the skill development supply space, due to benefits that can accrue to their own manpower and businesses
- Of the \$1 billion was invested in education over the past three years, 2010 to 2013; about 10% of this total investment was in vocational training\*

#### Increasing awareness amongst Indian employers and population

- NSDC's setup and progress have created an eco system for increased awareness and thrust towards skill development in both government and private sectors employers and the Indian population
- Setup of the NSQF under NSDA is expected to facilitate increased adoption of skill development programs due to availability of pathways for progression between higher education and skill development

Overall Model/ Policy/ Ecosystem

## DD DDDD U UDDD DD

- A multipronged policy approach to enable skills development (including but not limited to initiatives such as setup of SSCs, definition of Occupation Standards, definition of NSΩF framework, funding initiatives such as STAR scheme) are likely to create a widespread positive impact on the skills ecosystem in India over the next 3-5 years
- A lot of organizations/ governments from advanced countries are keen on assisting domestic providers and policy makers in addressing the skills challenge. Given the unprecedented scale of the challenge in India, relationships with such foreign institutions is likely to prove mutually educative and rewarding in the understanding of skill development models

Curriculum, Assessment and Certification

## A D W W D II II II D D W W

- Sector Skill Councils, established with the support of NSDC are creating National Occupational Standards which helps to standardize curriculum for training sector specific trades, functions with increased levels of industry relevance
- Traditional institutions, such as ITIs which are undergoing conversion under PPP modes of operations are also seeing positive shifts towards industry relevant curriculum and assessment
- Assessment and Certification is developing as a standalone service offering by training organizations, though industry leaders believe that the market maturity for certifications will take more time to develop

Content

## DD OFFILL BURNER OFFI

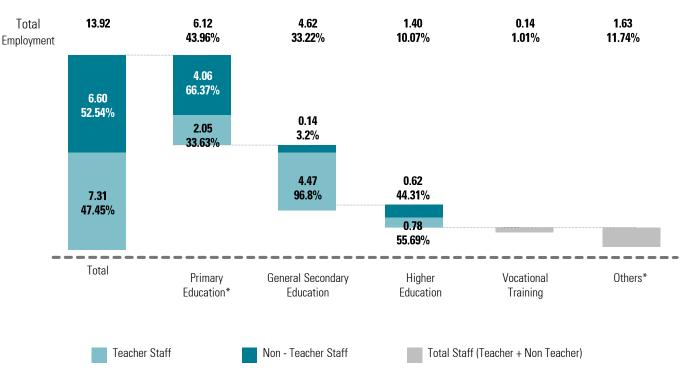
- There is increased focus towards multimedia content especially by those training providers who have a need to standardize content and delivery quality when operating large scale networks across difficult terrains
- Content especially for soft skills training are increasingly geared for development in a multimedia mode to increase their accessibility and relative ease of adaptation

**Delivery** 

- Innovative training models such as mobile training centers, multi-skill development centres etc. are likely to increase in the future, given the nature of training required and the necessity for application at the actual work spots
- Technology is likely to play a huge role in not just delivery, but in all aspects of project management of large scale training programs

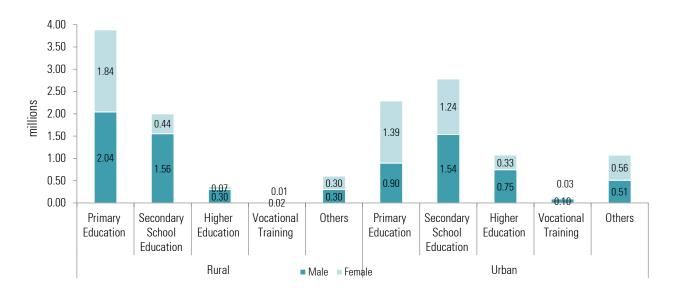
#### **Employment by sub-sectors and gender**

#### Distribution of employment across sub sectors (as of 2011-12) in millions



Source: NSSO 66th Round, 2011 – 12 and KPMG in India analysis

#### Gender distribution of workforce (as of 2011-12)



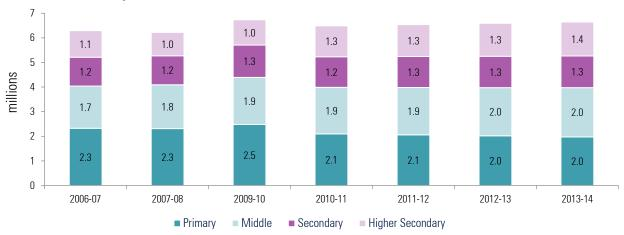
Source: NSSO 66th Round, 2011 – 12 and KPMG in India analysis

#### **Employment by sub-sectors and gender**

#### **School education**

Of the total 1.07 crore persons employed in the school education sector, about 67 lakh are employed as teachers.

#### Trends in teacher employment in school education



Source: Historical Statistics in School Education, MHRD & KPMG in India analysis

#### Number of teachers (as of 2011-12) as per school category



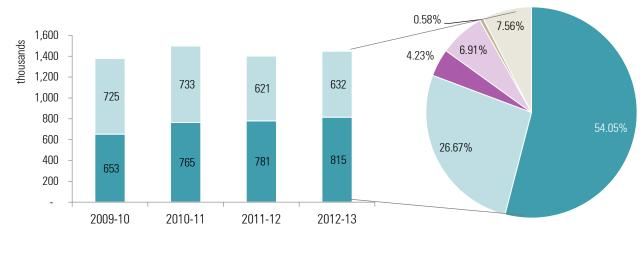
Source: DISE Data, Analytical Tables 2011-12

#### **Employment by sub-sectors and gender**

#### **Higher education**

About 50% of the 14 lakh staff employed in higher education sector are teaching staff

#### Trends in employment in higher education - teacher and non teacher staff

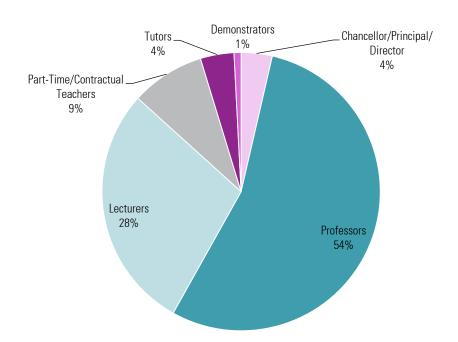


■ Teaching Staff ■ Non Teaching Staff

Source: All India Higher Education Survey, 2009-13, NSSO  $-66^{\rm th}$  Round and KPMG in India analysis

- Arts, Science, Commerce, Humanities and Fine Arts
- Engineering and Technical Courses
- Medical and Bio Technology
- Management
- Law
- Others

#### Distribution of teacher staff (as of 2012-13) as per positions



#### **Employment by sub-sectors and gender**

#### **Vocational education**

More than 30% of the teachers are employed for conducting classes with a period of 6 months to 1 year

## Trends in employment in vocational training – number of full time teachers (FTTs) as per course duration



Source: NSSO 64th and 66th Round, Status of Education and Vocational Training in India & KPMG in India analysis

- Full time teachers (FTTs) refer to the number of classes which would require a teacher. It does not indicate
  the number of teachers in vocational training, as the same teacher could be used for offering courses which
  could be of 6 months or even 3 months or a year.
- From 2004-05 to 2009-10, the number of FTTs have decreased from 3.71 to 2.69. This is because the number
  of FTTs engaged in more than 1 year programs have increased, there by providing them no scope to
  undertake simultaneous courses of 3 or 6 months
- Also, the number of FTTS have decreased in computer and informational technology, probably due to online course or in – school learning.

#### Number of full time teachers (FTTs) – subject/ sector wise



Source: NSSO 64th and 66th Round, Status of Education and Vocational Training in India & KPMG in India analysis

## **Government policies**

#### **Government policies**

#### Policy level initiatives by the centre

#### Right of Children to Free and Compulsory Education Act, 2009

The RTE has important implications on the quality of teachers and their employment in schools:

- The Central Government shall develop and enforce standards for training of teachers;
- Persons possessing minimum qualifications, as prescribed by an academic authority authorise by the Central Government, shall be eligible to be employed as teachers:
- Existing teachers not possessing such prescribed qualifications would be required to acquire that qualification within a period of 5 years.
- The Government must ensure that the Pupil-Teacher Ratio specified in the Schedule is maintained in each school
- Vacancy of a teacher in a school, established, owned, controlled or substantially financed by the Government, shall not exceed 10% of the sanctioned strength.

#### Right of Children to Free and Compulsory Education Act, 2009

- The Act considers National Council for Teacher Education as a statutory body of the Central Government, responsible for planning and coordinating development of teacher education in the country.
- The NCTE lays down norms and standards for various teacher education courses, minimum qualifications for teacher educators, course and content and duration and minimum qualification for entry of student-teachers for the various courses.
- It also grants recognition to institutions (government, government-aided and self-financing) interested in undertaking such courses and has in-built mechanism to regulate and monitor their standards and quality

## Latest Norms and Standards (2009)

The NCTE has released the Latest Norms and Standards to be followed by teacher education institutes to train and certify teachers with the following diplomas and degrees:

- Diploma in Early Childhood Education (D.E.C.Ed)
- Diploma in Elementary Education (D.El.Ed.)
- Bachelor of Elementary Education (B.El. Ed.)
- Bachelor of Education (B.Ed)
- Master of Education (M.Ed)
- Diploma in Physical Education (D.P.Ed)
- Bachelor of Physical Education (B.P.Ed)
- Master of Physical Education (B.P.Ed)
- Diploma in Arts Education (Visual Arts)
- Diploma in Arts Education (Performing Arts)

#### **Government policies**

#### Policy level initiatives by the centre

#### National Mission on Education through Information, Communication and Technology (ICT)

- The Mission was launched in 2008, which an initial budget of INR 502 crore to enhance use of technology in all segments if education sector. Some of its objectives include spreading digital literacy for teacher empowerment, experimentation and field trial in the area of performance optimization of low cost access/devices for use of ICT in education and providing support for the creation of virtual technological universities.
- The Mission shall also work for scaling up of the existing Education Help line -'One Stop Education Portal'- "SAKSHAT'. The helpline shall take care of all the needs of the entire learning community including the students enrolled in various educational institutions and lifelong learners by extensively utilizing e-learning concepts and the ICT based methodology.

#### National Assessment and Accreditation Council (NAAC)

- NAAC lay special emphasis on evaluating the quality of higher education in India
- Under the new methodology introduced by NAAC w.e.f. 1st April, 2007, the higher education institutions are assessed and accredited by a two-step approach.
  - In the first step, the institution is required to seek 'Institutional Eligibility for Quality Assessment (IEQA)' and
  - The second step is the assessment and accreditation of the institute under the grades 'A', 'B', 'C' for accredited institutions; and 'D' for those which are not accredited. NAAC has identified seven criteria- i. Curricular aspects, ii.
     Teaching-learning and evaluation, iii. Research, Consultancy and extension, iv. Infrastructure and learning resources, v. Student support and progression, vi. Governance and leadership and vii. Innovative practices as the basis for its assessment procedure

#### National Policy on Skill Development

Mission is to 'empower all individuals through improved skills, knowledge, nationally and internationally recognised qualifications to gain access to decent employment and ensure India's competitiveness in the global market'. It has a target to skill 500 million people in the labour force by 2022

#### National Council for Vocational Training & State Council for Vocational Training

NCVT would be a central agency for co-ordinating the training programmes in the country, bringing about uniformity of standards and awarding certificates of proficiency in craftsmanship on an all India basis. The State Councils have been established to assist the National Council.

#### Gujarat

#### Gujarat Skill Development Mission

•Objective is to create an overarching integrated framework for action for skill development and to act as apex body for monitoring, coordination, convergence and providing overall policy direction for skill development activities in Gujarat

#### Gujarat Council of Vocational Training

- Designs syllabus of all trades and conducts examinations for those ITIs and ITCs registered with GCVT
- Swami Vivekananda Recruitment Fair being undertaken on a quarterly basis (beginning in 2012)
  - ■Mega Fair Recruitment Drive for Supervisor Teachers conducted in 2011

#### **Tamil Nadu**

#### Teachers Recruitment Board

■The Teachers Recruitment Board, established in 1987; has now been designated as the nodal agency for conducting Teachers' Eligibility Test (TET) based on the latest standards and norms released under the National Council on Teacher Education (NCTE).

#### Tamil Nadu Skill Development Corporation (TNSDC)

- •A non profit company established to impart employable skills to the unemployed youth in Tamil Nadu and to transform Tamil Nadu into a Skill Hub within a time bound Programme.
- •Aims to implement an exclusive program of IT Skill Training to 5000 students of Govt. Engg, Arts and Science colleges through ICT.
- •Another area of focus is textile industry, with current numbers of people being skilled are 6,500, mainly in backward class.
- •A total of 750 instructors from Govt. ITI are being trained in different areas to update their subject knowledge in tune with Technology Development and Industry demand. **The Faculty Development Program** is being implemented through National Small Industries Service Centre, Advance Training Institute and Entrepreneurship Development Institute

#### West Bengal

#### Rules for Selection to the Post of Teachers (2011)

■In response to the RTE (2009), the School Education Department of Government of West Bengal has made amendments to the West Bengal School Service Commission Rules — 2007; underlying revised standards and norms for recruitment of teaching and non-teaching faculty in state schools

#### Rajasthan

#### Guidelines for Establishment of Private Universities by Separate Act (2006)

•Since the release of these Guidelines, the Government of Rajasthan has issued over 30 NOCs permitting the private sector to establish new colleges and higher education institutes

#### Industry Institute Interaction Cell

- The main objectives of IIICs are creation of a rapport between industries and institutions by way of organising training of staff and students in industries, counselling of students, arranging visits of faculty and students to industries, organising extension lectures of experts from industries, organising campus interviews, arranging students projects based on industrial problems, preparation of profile of industries in their region, to appraise the industries with the facilities of testing etc. available in the institute and arrange to organise the training of staff from industries in particular fields if there is any such requirement from them.
- These cells are interacting with the industries under their zone, covering the
  district where the cell is situated, as well as with the industries of some other
  districts where no such cell is existing

#### Karnataka

#### School Nurturing Program

- A programme to link the nurturers and the needy schools for development as centers of excellence, to recognize the efforts of the nurturers and to streamline the process of linking up.
- Focus on in service training of teachers and capacity building
- About INR 7,700 crore constituting 15% of the total state government expenditure, has been allocated to school education

#### School Development and Monitoring Committee

In order to ensure community ownership and community participation in education the Government has evolved this system of having for each Government school a School Development and Monitoring Committee.

Apart from others, the main members of this committee will be 9 parents whose children are studying in the said school. The SDMC has been given necessary powers and functions for ensuring that the schools are managed better and most of the issues relating to the academic aspects and developmental activities of the schools are addressed to by SDMCs.

#### **Andhra Pradesh**

#### **Rajiv Education and Employment Mission (2011)**

A joint mission including nine departments of the Government of Andhra Pradesh, including Labour, Employment and Training; it has the following objectives:

- Train and place 15 lakh youth by 2014
- Co-ordinate among public and private agencies for a Joint Action Plan
- Re-orient curriculum in higher and technical training based on industry requirements
- Set uniform quality standards, establish processes and monitor skill Upgradation programs
- Co-ordinate with NSDC and other ministries for funding support

#### **Uttar Pradesh**

#### ICT Plan for Secondary Education

Aims to promote ICT in 2500 middle and secondary schools on a BOOT basis

#### Standards for New Colleges

The Higher Education Department, Government of Uttar Pradesh has laid norms for setting up new colleges offering degrees and diplomas

#### Uttar Pradesh Skill Development Mission (2013)

The Uttar Pradesh Government under the aegis of Vocational Education Department is in the process to set up a skill development mission to skill 2.5 million people in the age of 15-35 years, especially school drop outs in partnership with industries in the state

#### Haryana

#### Haryana Education Policy (2000)

The State's policy focuses on supporting the teachers to help them in improving their knowledge and skills in pedagogy and child- oriented learning.

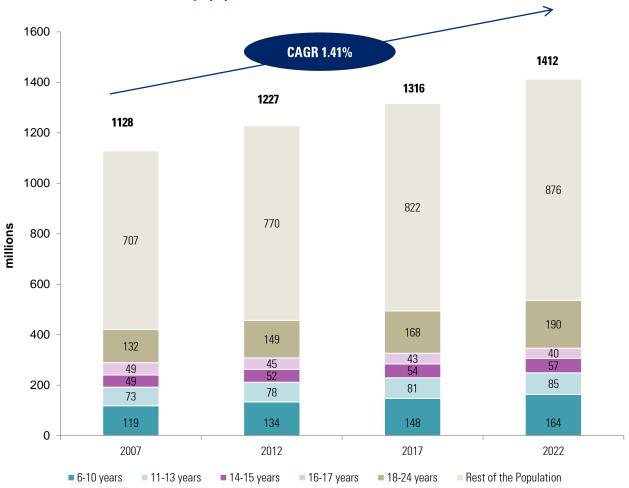
#### Faculty Training Program

Haryana Industrial Training Directorate has initiated a program to train faculty members to ensure quality training to the youth, make them employable and increase the ties with the industries. Some of the programs for training include financial management and organizational behaviour for the principal of the industrial training institutes. These were held in 2013 with the Haryana Institute of Public Administration.

Incremental human resource requirements (2013-17, 2017-22) and skill gaps

## Incremental human resource requirements (2013-17, 2017-22) and skill gaps Estimation of student growth

#### **Future estimations of student age population**

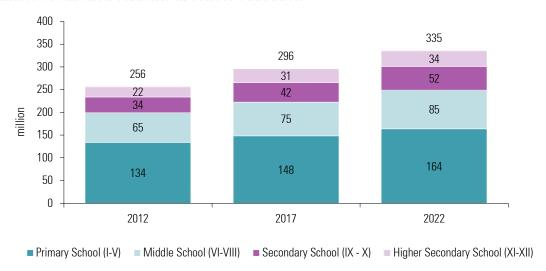


Source: Census 2001 & 2011, MOSPI and Population Projections in Historical Data on School Education, MHRD and KPMG in India analysis

- The number of people in the 'student age group (5-24)' as a percent of total population has fallen from 42% in 2001 to 40% in 2011.
- However, the population in the age groups of 6-17 has increased considerable; now accounting for 25% of the total population. This population is expected to increase from the current level of 308 million to 346 million in 2022.
- The large size of the student population indicates a pressing need for school education at all levels of preprimary, primary, middle and secondary

## Incremental human resource requirements (2013-17, 2017-22) and skill gaps Estimation of student growth

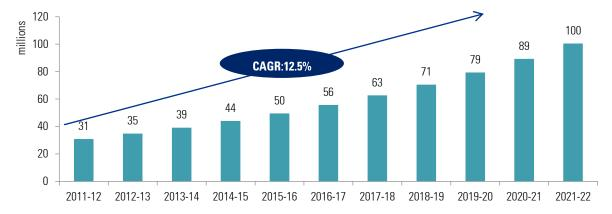
#### Number of enrolled students in school education



Source: School Education Statistics 2007-08, 20011-12, MHRD, 12th Five Year Plan Documents and KPMG in India analysis

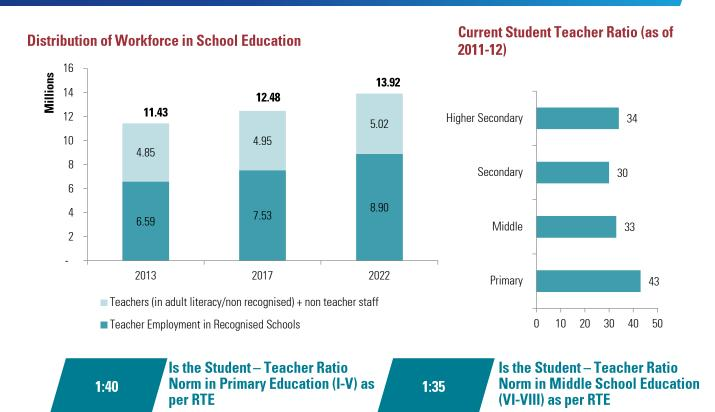
- Number of students enrolled in Primary school is expected to grow from 134 million in 2012 to 164 million in 2022
- Number of students enrolled in Middle school is expected to grow from 65 million in 2012 to 85 million in 2022
- Number of students enrolled in Secondary school is expected to grow from 34 million in 2012 to 52 million in 2022
- Number of students enrolled in Higher Secondary school is expected to grow from 22 million in 2012 to 34 million in 2022

#### Number of enrolled students in higher education and gross enrolment ratio



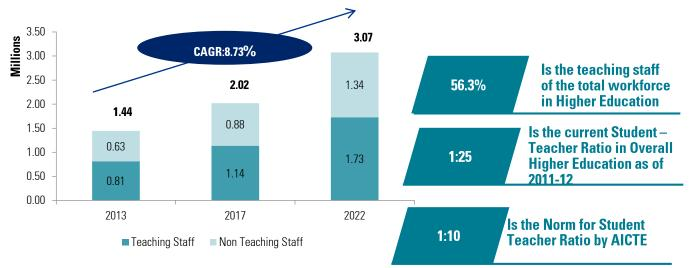
- 21.3% ss the current GER (2011-12) for higher education
- 46% is the expected GER in higher education by 2021-22
- 30% is the target GER in higher education as stated by the UGC under the 12<sup>th</sup> Five Year Plan

## Incremental human resource requirements (2013-17, 2017-22) and skill gaps Future employment structure — school education growth



Source: Historical School Education Statistics, MHRD; RTE 2009; NSSO 2009-10, 2010-11 and 2011-12; and KPMG in India analysis

#### **Distribution of Workforce in Higher Education**

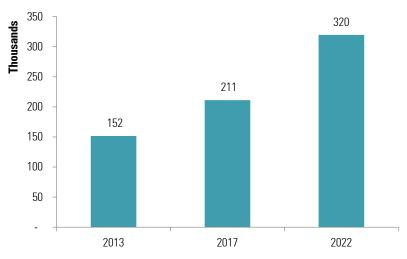


Source: All India Higher Education Statistics, MHRD; RTE 2009; NSSO 2009-10, 2010-11 and 2011-12; and KPMG in India analysis

#### Incremental human resource requirements (2013-17, 2017-22) and skill gaps

#### Future employment structure – vocational training

#### Workforce Requirement in Vocational Training (Teacher and Non Teacher)



40% of the persons receiving vocational training opt for courses with a duration of more than a year

Formal vocational training refers to training delivered in all registered public and private institutions. Informal vocational training refers to those receiving training via hereditary, on the job or self learning

#### Assumptions:

As per ITI Norms by DGET the unit/class size per trade in an institute should be 16. There fore, assuming the STR of 1:16, the number of FTTEs have been calculated

Source: Status of School Education and Vocational Training 2009-10 and KPMG in India analysis

#### Number of Students Receiving Vocational Training (as per Duration of Course) in 2009-10



#### Number of Full Time Teacher Employees (FTTEs) as per Duration of Course in 2009-10



In Thousands

## Incremental human resource requirements (2013-17, 2017-22) and skill gaps Job roles

#### **Core / Critical Job Roles**

School Education	Higher Education	Vocational Education
Teacher – Class/ Subjects	Professors – Junior/ Experienced/ Visiting	Trainers
	Professors with administrative acumen	Master Trainers
	Research Staff	Mobilizers
	Lab Assistant	Project Managers
		Center/ Operations Managers
		Placement Coordinators

#### Skill gaps amongst teachers in school education

- There is a sense of prevalent low quality of talent entering teacher training institutions in recent years, and subsequently joining schools.
- This above is due to a severe talent demand- supply mismatch, i.e. lack of interest in joining the teaching profession, combined with a mushrooming demand for teachers
- Some key skill gap areas in teachers include:
  - Quality of Teaching- What and How to teach both is an issue.
  - Gender Sensitivity in classroom
  - Understanding of Adolescence
  - Child Psychology
  - Adaption of technology and blended learning in classroom

#### Skill gaps amongst teaching staff in higher education

- In technical education, there are problems in getting support staff like lab assistants apart from faculty
- Manpower gap is likely to remain the same or aggravate in next 5 years for faculty since the supply pipeline is long gestation (PhD programs take 4-5 years)
- Faculty needs to get reskilled in newer pedagogical methods that leverage technology
- Broadly the skills required from faculty apart from technical skills (subject knowledge, breadth of knowledge)
  required for teaching and research, include those of fund raising (through research etc.) and institution
  building
- Having PhD as a mandatory pre-requisite evoked mixed reactions from institutions some top institutions feel that this criterion need not be diluted, despite challenges in getting talent. A few others feel that the PhD criterion restricts that talent pool from which one can recruit, especially in a situation where a lot of non-PhD, industry experienced professionals have very good potential to become Professors
- A well defined incentive and rewards scheme is required especially in University level institutions to attract and retain good faculty. This might be missing in a majority of Indian institutions today

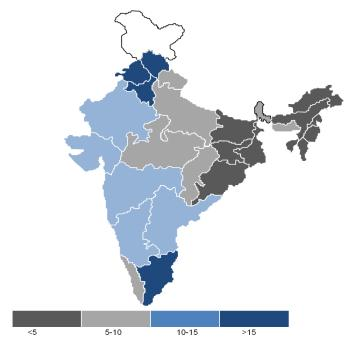
## Training infrastructure

#### **Training Infrastructure**

- Addressing the imbalances and the increased demand for quality teachers in the country, the government established the National Council of Teacher Education (NCTE) with the twin strategy to (a) prepare teachers for the school system (pre-service training) and (b) improve the capacity of existing school teachers (in-service training).
- There is a large network of government owned teacher training institutes (TTIs) which provide in service training. The NCERT along with its six regional instates of education prepares a host of modules for various teacher training courses and also undertakes specific programs for teacher educators. Similarly, there are State Councils of Educational Research and Training (SCERT) to serve the purpose. Following table gives a list of institutes that offer various programs in teachers' education.

Institute	Programme
Cluster Resource Center	In – service education
Block Resource Center	In – service education
District Institute of Education	D.Ed. (Elementary School)
State Council of Education Research and Training	D.Ed + Pre- School Teacher Education
Private Institutes affiliated to SCERT	D.Ed + Pre- School Teacher Education
Institutes of Advanced Studies in Education	B.Ed, M.Ed, M.Phil and PhD in Education

### Seat Intake Capacity (per 10,000 persons) in Teacher Training Institutes



Number of Seats per 10,000 persons for Teacher Education (D.Ed + B.Ed + M.Ed)

- The intake capacity of these institutes offering teacher education and training is 12.95 lakh provided by more than 16000 institutes (including both government and private offering range of programs from certificate courses to PhD in Education).
- The exhibit below gives an overview of the seat capacity across various states that offer teacher's education programs (including Diploma, Bachelors and Masters in Education). Tamil Nadu and Haryana have the largest capacity offering 28.93 and 30.18 seats for teacher education per 10,000 persons. States like Orissa, West Bengal, Meghalaya and Other North East States have a capacity of less than 5 seats in teacher education per 10,000 persons.

## **Challenges and SWOT analysis**

## **Challenges School Education**

## Shortage of manpower (quality and quantity)

- The scale at which schools are growing in rural areas, there is always a gap in supply of teachers. This is due to two reasons. First, teachers in rural areas need to be trained for 2-3 years and then employed as assistants to senior teachers after which they are permanently recruited. This increases the number of years to become a school teacher which might lead to cause the trainees to shift to other types of jobs or they lose interest. Second, good qualified teachers from towns are unwilling to locate to rural areas
- Teaching is no more a lucrative profession- salaries are usually low. Although its largely dominated by female workers, due to different available career options, there is a poor preference amongst the youth
- Kendriya Vidyalas (KV) have almost 20% vacancy in schools which is largely due to not getting right kind of TGTs/PGTs
- The quality gap is faced in terms of mother tongue influence. While the students from rural areas have good intellectual quotient, they speak in English whose accent and pronunciation is influenced by their mother tongue
- School teachers are typically required to be Trained Graduate Teachers (TGTs) or Post Graduate Teachers (PGTs) or B.Ed. Senior teachers must have subject matter expertise through advanced degrees and they may have an M.Ed
- Private schools run by education trusts make it mandatory for school teachers to be qualified with B.Ed. However, most teachers pursue it via correspondence which is not the ideal mode

#### CTET results in last 3-4 years is mandatory for KVs and other centrally governed schools

- Quality of teaching, gender sensitivity in classroom, understanding of adolescence, child psychology, adaption to technology and blended learning in classroom is an issue
- CBSE is empanelled with KV to train teachers on subject matter, new trends in teaching, implementation of CCE – each teacher trained every 5 years for a duration of 5-20 days
- J&K and Maharashtra has more capacity and infrastructure for B.Ed and M.Ed than
  required and lot of it is illegal/without right affiliation. There is a trend of students
  from other students enrolling in these states for relatively easier degrees.
- Degree colleges and B. Ed and M. Ed colleges quality across India is very poor and schools don't get right kind of talent.
- There are five or six Regional Education Institutions (REIs) offering B.Ed/M.Ed courses and are considered very good in their quality. They have total capacity of 600 Faculties out of which almost 200 is vacant. They also offer integrated course after 12th standard
- CIE Delhi is a good Teacher Education Institution

#### **Inadequate qualification**

#### Infrastructure

## **Challenges Higher Education**

- Poor quality of teachers especially in Engineering and Medical fields
- The mandate of having a PhD for a teacher greatly reduces the quality pool from which they hire. Also quality of PhD candidates is steadily deteriorating
- Lack of emphasis on soft skills and teaching pedagogy in the education sector
- HE faces an acute shortage particularly on the PhD front
- Many professors specialize in areas that are different to the subject taught by them (eg: Specialization in Nanotechnology but teaching general physics) leading to lesser satisfaction
- Teachers with prior academic experiences are very few and this poses a challenge to institutions who have to provide training at the risk of attrition
- 6th Pay commission salary hikes make it difficult to structure in performance-based schemes which private medical colleges prefer
- Centralising training programs across the state and ensuring standardized delivery
- Staff optimisation results reveal that there is a high number of non-academic staff
  which results in a few challenges namely- union issues and strikes, high variable
  expenses, expansion becomes cumbersome, low commitment to skill upgrade, lack of
  experience in the educational sector

## • The commitment to the teaching profession is waning as the top quality talent is usually attracted to corporate jobs which typically are better paymasters

- As a result the quality and commitment of teachers across the sub-sectors and particularly in higher education is decreasing across the years
- Populist and unskilled labour employment schemes prove detrimental to skilling initiatives as people prefer low-wage jobs to skilled ones which might require migration etc.
- Lack of initiative to pursue PhD / career in academics
- Most quality professionals choose to work in the industry with higher packages
- Location can often be a factor affecting supply, particularly for rural/remote locations
- Lack of development initiatives particularly in many private engineering colleges discourages people taking up the teaching profession

## Shortage of manpower (quality and quantity)

### Lack of incentive for teaching

Strengths	<ul> <li>Government initiatives in establishment of national council on teachers education to improvise the quality of teachers in school education</li> <li>Increased private sector participation in secondary and higher education indicates improved quality of services</li> <li>India due to its favourable demography has a large pool of graduates who could be trained to becomes teachers</li> </ul>
Weaknesses	<ul> <li>Limited efforts to improve the quality of teachers offering vocational training</li> <li>Inadequate infrastructure facilities and standardised curriculum to train teachers in skill development</li> <li>Teachers who are offered certificates for training for short-term courses by organisations other than the government are often not recognised by education institutions which dissuades candidates from training</li> <li>Poor monetary benefits and low incentives makes it a least favourite option among professionals</li> <li>Teachers are often found wanting in soft skills and use little or no use technology in teaching</li> <li>The B.Ed and M.Ed courses need to be overhauled to make them more relevant and linked to the university system</li> </ul>
Opportunities	<ul> <li>Private sector participation in vocational training seems to show some progress in the quality of training delivered and the skills imparted to students</li> <li>With increased enrolment ratio across various segments of education and skill development, there will be an increased demand for good quality teachers</li> <li>With acts like Right to Education there is conscious effort to maintain students teacher ratio the demand for teachers is more than ever</li> <li>The demographic dividend that India has will mean there will be more number of students accessing schools, college s and universities thus driving the demand for teachers</li> </ul>
Threats	<ul> <li>Competition from private schools and colleges causes inequality and lack of access to all students in the quality of education and vocational training</li> <li>Poor quality of teachers lead to increased dependency on online sources of learning for the students making the classroom teaching redundant</li> <li>Due to lack of incentives and inadequate monetary benefits students, researchers, engineers often join the industry rather than teaching</li> </ul>

## Recommendations for stakeholders

## Low interest in undertaking teaching profession needs to be addressed through appropriate positioning and incentives

- There is little or no aspiration among graduates to join the teaching profession due to lack of prestige and competitive monetary benefits
- There is a sense of prevalent low quality of talent entering teacher training institutions in recent years, and subsequently joining schools
- The above is due to a severe talent demand- supply mismatch, i.e. lack of interest in joining the teaching profession, combined with a mushrooming demand for teachers
- Some key skill gap areas in teachers include:
- Quality of teaching- what and how to teach both is an issue.
- Gender sensitivity in classroom
- Understanding of adolescence
- Child psychology
- Adaption to technology and blended learning in classroom
- There is also faculty shortage at the higher education level with qualified graduates joining the industry rather educational institutions

## Recommendation 1 : Provide long term benefits and recognition to teachers and improve overall work benefits

- Launch a national level marketing campaign to restore the pride of the teaching profession by highlighting the job satisfaction, the work benefits including paid vacation, work timings and career path
- Revamp the teacher training (pre service and in service) to include latest pedagogical methodologies and quality assurance techniques
- Rotation of professors for HOD and other senior positions ensuring professors have incentive to develop juniors
- Highly structured incentive schemes which take technical competency, teaching assessment, student perspectives, soft skill competencies into consideration and based on the rating monetary perks are provided
- Division of institutions in tiers based on prestige and opportunity for teachers and developing bands within the tiers to provide career progression incentives
- Based on assessments teachers are provided with a three-year improvement plan where they can work on their areas of development and leverage their strengths
- Launch a educational research programs in higher education institutions (like PhD in Education in Harvard) to consistently evolve teaching techniques and develop the training curricula for teacher education. Revamping existing B.Ed and M.Ed curriculum is the necessary to make teaching methodologies relevant

#### Teachers training, hiring at the school level needs to be revamped

- Quality of entrants in teaching courses are very poor.
   To teach elementary level only higher secondary qualification is needed and an under graduate degree for teaching secondary level. This affects the quality of teaching and learning in the classrooms
- The quality of candidates who take the TET which was instituted in 2011 to screen the pre -service teachers is poor
- Content of B.Ed and D.Ed are not linked to practical realities of classroom teaching, subject matter knowledge and various knowledge domains such as psychology, sociology and philosophy of education are put together in an incoherent manner
- There is a paucity of teacher educators. Number of states that provide M.Ed courses very low. M.Ed programme caters to only secondary education and overlooks elementary level
- To fulfill the mandate of teacher-student ratio as prescribed by RTE Act, a lot of state government provide teacher training courses in distance mode which lead to poor quality training.
- NCTE norms require that teacher training courses have separate campus within university thus isolating it from
- While in-service training programmes are there under DPEP, SSA and the teacher education scheme, a comprehensive framework for in-service training is missing

## Recommendation 2: Curriculum development, training and assessment of teachers in needed to ensure quality

- Stringent screening of candidates who take the TET will ensure that only the best candidates get through
- A more comprehensive and coherent curriculum that encompass the latest development and interdisciplinarity is needed
- M.Ed programe should be a two-year programme with sufficient provisions to branch out into curriculum studies, pedagogic studies, policy, finance and foundational studies
- Quality of teacher assessment needs to improve. A preservice teacher education programme to test the aptitude of the candidates on qualitative parameters as well such as attitude towards children, values, disposition, habits and communication skills is important
- Training programmes for in-service teachers need to be undertaken at regular intervals with updated curriculum, adequate infrastructure and modernising the training process applying technology to make it more interactive
- Need to have a national level academic body for periodic assessment of teacher education programmes both pre and in service, continuos update of curriculum with changing needs and development of faculty for teacher educators

#### **Recommendations for stakeholders**

## Long gestation period for PhDs and low supply of PhD programs is increasing the severity of the talent shortage in faculty positions in higher education institutions

- Manpower gap is likely to remain the same or aggravate in next 5 years for faculty since the supply pipeline is long gestation (PhD programs take 4-5 years)
- Faculty needs to get reskilled in newer pedagogical methods that leverage technology
- Broadly the skills required from faculty apart from technical skills (subject knowledge, breadth of knowledge) required for teaching and research, include those of fund raising (through research etc.) and institution building
- Having PhD as a mandatory pre-requisite evoked mixed reactions from institutions — some top institutions feel that this criterion need not be diluted, despite challenges in getting talent. A few others feel that the PhD criterion restricts that talent pool from which one can recruit, especially in a situation where a lot of non-PhD, industry experienced professionals have very good potential to become Professors

## Recommendation 3: Consider policy level changes in providing for faculty positions drawn from non PhD backgrounds

- UGC could look into allowing a small percentage of non PhD faculty who could rise to Professor and administrative positions in universities and colleges.
   Such faculty should be selected from a pool of exceptional industry experienced professionals with 15 to 20 years of work experience and whose teaching and research capabilities can be tested and certified
- A national level certification program could be developed for assessing pre-service and re-training of faculty from both PhD and non PhD backgrounds

#### Lack of incentives for trainers to join the vocational education space

- There is a perception that vocational education and skill development are for people who have failed to in the mainstream
- The poor perception percolates to the people who work as trainers in the sector. Working as a trainer is not a very aspirational job, and features lower on aspiration
- There is a severe quality gap with trainers as they are not aware how to deal with the attitude, personality, personal problems and be a good mentor to the students who may not be from the same socio-economic status
- Finding trainers to work in rural areas is more difficult
- Duration of trainer programme by DGET is only one year

Recommendation 4: Improve the overall perception of vocational education and offer incentives for trainers

- The government/ NSDC must consider sectoral/ regional/ national level 'Acharya' awards for recognising and incentivising trainers
- Developing training institutes with industry infrastructure that will ease the investment needed from educational institutions particularly for technical education and VE
- Providing mandatory certification and re-assessments for teachers in all sub sectors
- Structured programs for teacher training particularly in the VE sector that requires industry exposure
- Norms that take softer skills into consideration for certifying teachers. Soft skill training is essential for teachers and would vastly improve the productivity of the sector
- The duration of courses to train the trainers by institutions like DGET need to be increased given the quality of candidates who take it up
- Technical training requires practical industry exposure. REEMAP has tied up with industrial organizations to provide teacher training through practical exposure. Increasingly, governments must realize that going for the typical L1 tender in this space will not get quality. In this context, schemes which allow cost structure based contracts are a good strategy to delivery quality training







National Skill Development Corporation Block A, Clarion Collection, (Qutab Hotel) Shaheed Jeet Singh Marg, New Delhi 110 016 Tel: +91-11-47451600, Fax: +91-11-46560417 Email: skillgapstudies@nsdcindia.org

Web: www.nsdcindia.org

