





# National Urban Digital Mission (NUDM) MUNICIPAL DIGITAL GOVERNANCE

# Fire NOC

KNOWLEDGE STANDARD GUIDELINES AND SPECIFICATIONS Version: NOC\_2022KS01

June 2022 National Institute of Urban Affairs



Ministry of Housing and Urban Affairs Government of India



# Authors

- Ms. Lavanya Nupur, Manager Standards, NIUA
- Ms. Priya Upadhyay, Senior Program Associate Standards, NIUA

# Acknowledgements

This work wouldn't have been possible without the excellent leadership and guidance of

- Mr. Kunal Kumar, Joint Secretary & Mission Director, Smart Cities Mission, MoHUA
- Mr. Rahul Kapoor, Director, Smart Cities Mission, MoHUA
- Mr. Hitesh Vaidya, Director, NIUA
- Dr. Nilesh Rajadhyaksha, Lead Policy & Project Coordinator MPD 2041, NIUA
- Mr. Padam Vijay, Technical Advisor, NIUA
- Ms. Kakul Misra, Head, CDG, NIUA
- Mr. Manpreet Singh, Chief Program Officer, NUDM

We would also like to acknowledge inputs from the quadruple helix of Academia, Government, Industry and Citizen representation who contributed significantly with their inputs in the Expert Groups that were formulated to get insights and opinions from these four important stakeholders

(In alphabetical order)

- Dr. Atul Garg, Director, Delhi Fire Services
- Er. CK Verma, Additional Director General (Region Chennai), CPWD
- Mr. Gautam Prakash, Co- Founder, Reap Benefit
- Mr. Lalit Gabhane, Director General, National Safety Council
- Dr. Raina Singh, Deputy Regional Director, South and West Asia, C40 Cities
- Dr. Ravi Ranjan Guru, Deputy Director General, All India Institute of Local Self Government (AIILSG)
- Mr. Rohit Gupta, Joint Commissioner-cum-Chief Fire Officer, Fire and Rescue Services, Municipal Corporation, Chandigarh





# Abbreviations

BIS	Bureau of Indian Standards
CDG	Centre for Digital Governance
СОА	Council of Architecture
CSC	Common Service Centre
DTMF	Dual Tone Multi-Frequency
FAR	Floor Area Ratio
ІСТ	Information and Communication Technology
ID	Identification Document/Number
IVR	Interactive Voice Response
КРІ	Key Performance Indicators
MBBL	Model Building Bye Laws
MoHUA	Ministry of Housing & Urban Affairs
NBC	National Building Code
NIUA	National Institute of Urban Affairs
NOC	No Objection Certificate
NUDM	National Urban Digital Mission



T



0&M	Operation & Maintenance
PID	Property Identification Number
PTIN	Property Tax Identification Number
SLB	Service Level Benchmark
SLG	Service Level Guarantee
SMS	Short Message Service
ULB	Urban Local Body/Bodies
UPIC	Unique Property Identification Code
UPYOG	Urban Platform for delivery of Online Governance
UT	Union Territory
W&S	Water & Sewerage



Ministry of Housing and Urban Affairs Government of India



### Glossaries

Term	Definitions
Application Programming Interface (API)	The term Application Programming Interface (API) means any mechanism that allows a system or service to access data or functionality provided by another system or service. The API is generally used to interact (like query, list, search, sometimes submit & update) directly with the specific information on a system, to trigger some action on other systems, or to perform some other action on other systems.
Consumer/Customer	A Consumer is a person who purchases a product or avails a service for a consideration, either for his personal use or to earn his livelihood by means of self- employment. It also includes a beneficiary of such goods/services when such use is made with the approval of such person. The term Consumer or Customer may be used interchangeably as per the State/ULB requirement.
Data Elements	Data Element is a Logical definition of Data. Any unit of Data defined for processing is a Data Element. The basic principle of data modelling is the combination of an Object class and an Attribute to form a more specific 'data element concept'. For E.g.: Application ID, name, address, ULB, building details that are associated with a Data Entity (Such as Trade License, W&S, Fire NOC etc.).
Data Entities	Entities were created to help users to locate their data elements from the entire list. However, this grouping should not be confused with data sets. Data sets are list of data elements required for certain program or application to function and should be created choosing relevant data elements from various entities e.g., Fire NOC, Trade License, Property Tax etc.
DigiLocker	DigiLocker means the Government owned and operated web and mobile based hosting of Digital Locker system.
Domain	Knowledge of a specific, specialized discipline or field in contrast to General knowledge. For example, Knowledge in Fire NOC or water & sewerage areas (Domain) in the overall functioning of ULB's.





E-governance	A procedural approach in which the Government and the citizens, businesses, and other stakeholders are able to transact all or part of their activities using Information and Communication Technology tools.
Interoperability	The ability of different information technology systems and software applications to communicate, exchange data, and use the information that has been exchanged.
Metadata	Metadata is data about data. Metadata describes how and when and by whom a particular set of data was collected. Metadata is essential for understanding the information stored





# National Urban Digital Mission (NUDM)

Over the past two decades, India has witnessed the role of technology as an enabler for development and progress. India is ready to lead the digital revolution and our cities can be the main recipients. Our ability to openly embrace emerging technologies in urban governance is the key to a powerful story of transformation in India's journey to economic power. Responding to this pressing necessity, Ministry of Housing and Urban Affairs (MoHUA) has launched National Urban Digital Mission (NUDM) in February 2021, which aims to build a shared digital infrastructure that will strengthen the capacity of the urban ecosystem to solve complex problems at scale and speed. Thus improve the ease of living for citizens through accessible, inclusive, efficient and citizen centric governance across India's 4800 towns and cities. National Institute of Urban Affairs has setup the Centre for Digital Governance (CDG), an initiative to convene these digital efforts of the MoHUA. The NUDM inherits the guiding principles of the National Urban Innovation Stack (NUIS) - Strategy and Approach paper, released by MoHUA in 2019 as a vehicle to accelerate the ecosystem for urban transformation.

One of the key deliverables under NUDM is creation/ adoption of standards for municipal digital governance which will enable improved information consistency, analytics, secure data access & transfer, smarter business processes; while also enabling diverse stakeholders to collaborate and their corresponding platforms and processes to interoperate seamlessly. The following Standards (in various stages of development/ adoption) are applicable for NUDM:

- 1. Municipal Governance Reference Architecture as a reference blueprint for platforms
- 2. Knowledge Standards (guidelines & specifications) with key data elements and their standardized data interpretation
- 3. API definitions for standardized integration with the National Dashboard
- 4. Security Assurance Standards for enabling data privacy controls
- 5. National Meta-Data Standards for metadata management & data quality enablement at state & national dashboards

Out of these, the <u>Municipal Governance Reference Architecture</u><sup>1</sup>, <u>Security Assurance standards</u><sup>2</sup> and <u>Property Tax Knowledge Standard</u><sup>3</sup> have already been published and are available for download. <u>National Metadata Standard</u><sup>4</sup> has been published by the Government of India.

 $<sup>\</sup>label{eq:stars} {}^1 \mbox{ IS 18006 : Part 1 : 2021 - Municipal Governance Reference Architecture available online at https://standardsbis.bsbedge.com/BIS_SearchStandard.aspx?Standard_Number=18006&id=0$ 

<sup>&</sup>lt;sup>2</sup> IS 17428 : Part 1 : 2020 - Data Privacy Assurance Part 1- Engineering and Management Requirements and IS17428: Part 2: 20202 - Data Privacy Assurance Part 2 Engineering and Management Guidelines

available online at https://standardsbis.bsbedge.com/BIS\_SearchStandard.aspx?Standard\_Number=IS+17428&id=0

<sup>&</sup>lt;sup>3</sup> IS 18006 : Part 3 : Sec 1 : 2021 - Municipal Governance - Part 3 Property Tax - Section 1 Taxonomy available online at https://standardsbis.bsbedge.com/BIS\_SearchStandard.aspx?Standard\_Number=18006&id=0

<sup>&</sup>lt;sup>4</sup> Data Dissemination: National Metadata Structure (NMDS) For Statistical Products available online at http://mospi.nic.in/sites/default/files/main\_menu/citizen\_charter/National%20Metadata%20Stucture%20-%20v3.pdf





# NUDM Knowledge Standards

#### Need for Knowledge Standards

ULBs and other government service providers (such as State Utility Boards and Parastatals) across India have different terminology and vocabulary for Urban Governance. This is due to inherited state laws and/or rules & regulations and various E-governance systems in ULBs. Lack of uniform knowledge of important data elements and clear vocabulary for urban governance terms, leads to the inability to share & interpret data uniformly and/or compare Urban Local Body (ULB) performances. Thus, the Knowledge Standards will help in

- identifying and categorizing important data elements for a domain
- resolving differences in terminology for Urban Governance
- to analyze current city domain models, processes, reports & KPIs; thus, retrofitting existing data models with missing data

#### Governing Principles in Design of Knowledge Standards

Normally information taxonomy preparation begins by asking the following questions (Earley, 2015)<sup>5</sup> (Earley, 2015):

- What are the things that you interact with on a day-to-day basis?
- What are the processes that you engage with, applications you interact with, and people you speak to, both internally and externally?
- How do those people, processes and technologies interact?
- Information linkages identification

To ensure this taxonomy fits the needs of interested stakeholders the following principles have been followed in designing it.

**Minimalist**: The standards guidelines & specifications are designed to have minimum base elements common across ULBs to ensure interoperability, harmonization and data driven governance. These can then be adopted and built upon by some ULBs with higher process complexities.

<sup>&</sup>lt;sup>5</sup> Earley, S. (2015, August 18). Why Information Taxonomy Must Represent the Landscape of the Business. From www.earley.com: https://www.earley.com/insights/why-information-taxonomy-must-represent-landscape-business





**Evolvable**: The standard guidelines and specifications are designed to evolve over a period of time thereby adapting to changing needs and emerging technologies thus making the system comprehensive progressively.

**Modular**: The classifications and categorizations in the knowledge standards are designed modularly, yet they function together as a whole. They are independent and self-contained and may be combined and configured with similar units to suit separate contexts. E.g., The Property "Use" element and its sub classifications can be easily reapplied in the context of any Building Plan Approval System or Fire NOC System.

**Extendible**: The standard guidelines and specifications are designed to be exhaustive and the elements of Urban Governance are positioned in a hierarchy which can accommodate both horizontal and vertical additions. This leaves room for wider adoption and innovation to suit contexts of any ecosystem. The end goal is to build a knowledge practice that supports Open Guidelines and Specifications with the Data Element taxonomy as a base.

**Open**: The standard guidelines and specifications are designed to be 'open' to enable wider ecosystem participation and use. The standard guidelines and specifications are intended to be used by State Governments, Urban Local Bodies, industry and technology providers, academia and civil society organizations who are either working in the domain or is providing services to the ULBs in any manner.

Accessible & Inclusive: The standard guidelines and specifications are designed to be inclusive and accessible in nature for all types of stakeholders. The standard guidelines and specifications will enable the technology to reach to every section of society. For e.g.: Interactive Voice Responses and non- digital channels as included in the section 2 will enable the marginalized and differently abled citizen to use the service in more efficient manner. Also, stakeholders such as intermediators can also help in building capacities or creating awareness.

#### How to Read this Document?

This document has 5 key components,

- Section 2.1 captures Key data elements associated with the Fire NOC Data Entity.
- Section 2.2 captures key channels of transactions i.e., new application/ grievance registration/ payment etc.
- Section 2.3 captures key stakeholders involved in Fire NOC service delivery
- Section 2.4 captures key processes within the Fire NOC domain with clearly defined input & output data elements





• Section 2.5 captures key Reports and KPIs that ULBs and states/UTs are encouraged to use.

All direct sub-classifications and components captured in the taxonomical hierarchy are shown as normal text (For Ex: "2.1.1 Fire NOC ID")

In processes section (section 2.4),

- Input criteria (whether from citizen or ULB) of the process is shown in *italics text* (For Example "2.1.11 Fire NOC Type")
- Output of the process is shown in **Bold text** (For example "2.4.1.6 Demand Balance Collection Register)
- Direct sub-classifications or sub-components are shown as normal text (For Example 2.4.4.1.1 Issue of New Certificate, which is sub-classification under Section 2.4.4.1 Types Of Assessment)

#### Diagrams:

Domain is depicted as for e.g. Fire NOC
Data Entities are depicted as 🗧 for e.g. Building Details
Channels are depicted as for e.g. Fire NOC Channels
Stakeholders are depicted as for e.g. Stakeholder Matrix
Processes are depicted as 📑 for e.g. Application Creation, Acknowledgement
Reports & KPIs are depicted as for e.g. Demand Balance Collection Register

#### How to Use this Knowledge Standards?

Fire NOC Knowledge Standard can be used in 3 different ways:

1. Direct application by storing, generating and using these important data elements (entities, stakeholders, processes & reports) in day-to-day operations

Example 1: Designated ULB official can use this to add channels and ULB type (such as Nagar Panchayat, Municipal Corporation or Municipal Council) in the Fire NOC system. This will help the ULBs to assess the application while acknowledging and processing the Application/Assessment request.



Ministry of Housing and Urban Affairs Government of India



Example 2: While submitting the application form for the connection, the property Id is also captured. This PID can be used to fetch property details like use, location, ownership, payment details which will help in eliminating redundant or bulky forms. This will also result in re-use and harmonization of data across departments

Example 3: Monitoring of applications by their status, SLB adherence and channels by which the transaction happens, empowers ULB Officials to take corrective and preventive steps as needed.

Timely updating and monitoring of DCB register also enable ULBs to better plan and revenue management.

2. Indirect application by using these data elements in evidence-based governance and long-term planning

Example 1: Analyzing Fire NOC applications by certificate status and location may help the ULBs in planning and managing the fire incidents in efficient manner. It will also help in planning the inspection schedules better with respect to the types of regulations needed.

Example 2: Analyzing and Monitoring existing buildings wherein the Fire NOC certifications has been approved based on change in property use, built up area or FAR will help in interlinking data with the interdependent services such as Property Tax or Building Plan Approval. It will also help in better planning and strategizing the provisioning of services.

3. Information consistency by using these data elements while using and sharing data (via Metadata tags in reports and dashboard)

Example: Consistent use of Data elements, processes, KPIs and their definitions from this Knowledge Standards helps in implementing Information consistency across ULBs. To ensure information consistency, while ULBs may use new or existing platforms for delivering Fire NOC services. They should use Metadata tags from the data elements defined in this knowledge standards.

It may be noted that

1. The data elements described in this knowledge standards are not complete and ULBs may add/ remove data elements as per actual need.





 ULBs and their technology partners are however against modifying the data elements while using these as Metadata tags i.e., Application ID should be shared as 'Application ID' and not 'App ID' or 'Appln ID' in the ULB reports.

#### **Revisions to the Document**

This is planned to be a working document. It will be revised regularly to guarantee that the knowledge standard incorporates learnings from various implementations and learning cycles as they progress and remain relevant. Amendments and regular updates to its text and indicators are to be expected on a continuous basis.

#### No Sub-License Allowed

Fire NOC Knowledge Standard is developed as open guidelines and specifications under NUDM by NIUA. No part(s) of the document can be sublicensed further by any other organization. Any attempted sublicense, whether voluntarily or otherwise, shall be null and void, and will attract penal actions.



Ministry of Housing and Urban Affairs Government of India



# Table of Contents

Authors	1		
Acknowledgements	1		
Abbreviations			
Glossaries			
National Urban Digital Mission (NUDM)	6		
NUDM Knowledge Standards	7		
Need for Knowledge Standards	7		
Governing Principles in Design of Knowledge Standards	7		
How to Read this Document?	8		
How to Use this Knowledge Standards?	9		
Revisions to the Document	1		
No Sub-License Allowed 1	1		
Table of Contents			
ist of Images	23		
I Fire NOC Certificate	24		
1.1 Background			
1.2 Who is Responsible?	24		
2 Taxonomy for Fire NOC	25		
2.1 Fire NOC	27		
2.1.1 Fire NOC ID	27		
2.1.2 Application ID	27		
2.1.3 Applicant Details	27		
2.1.4 Professional on record details	27		
2.1.5 Building details	27		
2.1.5.1 PID	29		
2.1.5.2 Ownership	29		
2.1.5.3 Use	29		





2.1.5.3	.1	Residential Buildings
2.1.5.3	.2	Educational Buildings
2.1.5.3	.3	Institutional Buildings
2.1.5.3	.4	Assembly Buildings
2.1.5.3	.5	Business Buildings
2.1.5.3	.6	Mercantile Buildings
2.1.5.3	.7	Industrial Buildings
2.1.5.3	.8	Storage Buildings
2.1.5.3	.9	Hazardous Buildings
2.1.5.3	.10	Mixed Land Use Building
2.1.5.3	.11	Wholesale Establishment
2.1.5.4	Oc	ccupancy
2.1.5.5	Lo	cation
2.1.5.6	Ye	ar of Construction
2.1.5.7	M	easurements
2.1.5.7	.1	Plot Area
2.1.5.7	.2	Covered Area
2.1.5.7	.3	Parking Area
2.1.5.7	.4	Number of Sanctioned Towers/Blocks
2.1.5.7	.5	Height of the Building
2.1.5.7	.6	Floor Area Ratio
2.1.5.8	Su	rrounding Area Details
2.1.5.9	Str	ructure Category
2.1.5.10	Со	nstruction Stage
2.1.5.1	0.1	Pre-Construction
2.1.5.1	0.2	During Construction
2.1.5.1	0.3	Post Construction
2.1.5.11	Fir	e Protection Requirements





2.1.5.	12	Building Permission ID	
2.1.5.	13	W&S Consumer ID	
2.1.5.	14	Electricity Consumer ID	
2.1.6 Renewal Details			
2.1.7	Fire	e Zone	
2.1.8	ULE	3 Туре 37	
2.1.9	Evid	dence	
2.1.10	Р	enal Provisions	
2.1.11	F	ire NOC Type	
2.1.12	1.1	Temporary Fire NOC	
2.1.12	1.2	Permanent Fire NOC	
2.1.12	V	/alidity	
2.1.13	С	Certificate Status	
2.1.13	3.1	Valid	
2.1.13	3.2	Lapsed	
2.1.13	3.3	Suspended	
2.1.13	3.4	Cancelled	
2.1.14	А	pplication Status	
2.1.14	4.1	New	
2.1.14	4.2	Acknowledged	
2.1.14	4.3	Assigned	
2.1.14	4.4	Inspected	
2.1.14	4.5	Pending for Payment	
2.1.14	4.6	On-hold 40	
2.1.14	4.7	Approved	
2.1.14	4.8	Rejected 40	
2.1.15	F	ire NOC Request Type	
2.1.15	5.1	New Registration	





2.1.15.2	Renewal 40
2.1.15.3	Cancellation
2.1.15.4	Mutation
2.1.15.5	Correction
2.1.16 A	ssessment Year
2.1.17 E	illing Details
2.1.17.1	Bill ID
2.1.17.2	Bill Amount
2.1.17.3	Billing Date
2.1.17.4	Due Date
2.1.17.5	Payment Status
2.1.18 F	ayment Details
2.1.18.1	Receipt ID
2.1.18.2	Payment Date
2.1.19 F	ire NOC Checklist
2.1.19.1	Pre-Construction Checklist
2.1.19.2	Post Construction Checklist
2.1.19.3	Inspection Checklist
2.1.19.4	Owner's Checklist/Citizen's Checklist
2.1.20 F	ire NOC SLG Factors
2.1.20.1	SLG (Service level Guarantee)
2.1.20.2	SLG Time Inputs
2.1.20.	2.1 Application Date
2.1.20.	2.2 Inspection Date
2.1.20.	2.3 Billing Date
2.1.20.	2.4 Due Date
2.1.20.	2.5 Payment Date
2.1.20.	2.6 Certificate Issue Date





2.1.20	).2.7	Timeline for Appeal	45
2.1.20.3	Ad	ctual Turnaround Time	45
2.1.20	).3.1	Within SLG (Service level Guarantee)	45
2.1.20	).3.2	Outside SLG (Service level Guarantee)	45
2.2 Fire N	0C (	Channels	46
2.2.1 Di	gital		46
2.2.1.1	Er	nail	46
2.2.1.2	0	nline Portal	46
2.2.1.3	Μ	obile App	47
2.2.1.4	IV	R	47
2.2.1.5	Sc	ocial Media	47
2.2.2 N	on-D	igital	47
2.2.2.1	W	ritten application	47
2.2.2.2	CS	5C	47
2.2.2.3	Pł	none/Mobile	47
2.2.2.4	In	Person	47
2.2.2.5	W	ard Employees	48
2.3 Fire N	00 5	takeholders	48
2.3.1 St	akeh	older Matrix	49
2.3.1.1	St	akeholders	49
2.3.1.	1.1	Applicant	49
2.3.1.	1.2	Assessors	49
2.3.1.	1.3	Fire Inspector	49
2.3.1.	1.4	Intermediaries	49
2.3.1.	1.5	Appellate Authority	49
2.3.1.	1.6	Municipal Commissioner	50
2.3.1.	1.7	Fire Department	50
2.3.1.	1.8	Chief Fire Officer	50





2.3.1.	1.9 Architects	50
2.3.1.	1.10 Contractors/Builders	50
2.3.1.2	Distribution of Work Area	50
2.3.1.3	Level of Responsibility for Redressal	51
2.3.1.4	Service Level Guarantee	51
2.4 Fire N	OC Processes	51
2.4.1 Ap	oplication Creation	52
2.4.1.1	Applicant Details	52
2.4.1.2	Building Details	52
2.4.1.3	Fire NOC Type	52
2.4.1.4	Fire Protection Requirements	52
2.4.1.5	Evidence	53
2.4.1.6	Fire Zone	53
2.4.1.7	Professional on Record Details	53
2.4.1.8	Penal Provisions	53
2.4.1.9	Assessment Year	53
2.4.1.10	Fire NOC Request Type	53
2.4.2 Ac	knowledgement	53
2.4.2.1	Fire NOC Channels	54
2.4.2.2	ULB Type	54
2.4.2.3	Application ID	54
2.4.2.4	Application Status	54
2.4.2.5	Fire NOC Register	54
2.4.2.6	SMS & Notifications	54
2.4.3 Ap	oplication Billing & Payment	54
2.4.3.1	Application Billing	55
2.4.3.	1.1 Application Bill	55
2.4.3	.1.1.1 Bill ID	55
2.4.3	1.1.2 Bill Amount	55





2.4.3.1.1.3 Billing Date56
2.4.3.1.1.4 Due Date
2.4.3.1.1.5 Payment Status56
2.4.3.1.2 Demand Collection Balance Register
2.4.3.2 Demand Notice Generation
2.4.3.3 Application Bill Payment
2.4.3.3.1 Receipt ID
2.4.3.3.2 <i>Mode of Payment</i>
2.4.3.3.2.1 Digital payment56
2.4.3.3.2.2 Non-Digital payment56
2.4.3.3.3 Payment Date
2.4.3.3.4 Demand Collection Balance Register
2.4.3.3.5 <b>Receipt Register</b>
2.4.4 Assessment
2.4.4.1 Types of Assessment
2.4.4.1.1 Issue of New Certificate
2.4.4.1.2 Re-Assessment
2.4.4.1.2.1 Change in Name of Applicant58
2.4.4.1.2.2 Change in Building Details
2.4.4.1.2.3 Mutation
2.4.4.1.2.4 Amalgamation59
2.4.4.1.2.5 Bifurcation
2.4.4.1.3 Revised Assessment
2.4.4.2 Method of Assessment 59
2.4.4.2.1 Scrutiny of Application 60
2.4.4.2.2 Calculation
2.4.4.2.2.1 Fire NOC Factors61
2.4.4.2.2.1.1 PID
2.4.4.2.2.1.2 Use
2.4.4.2.2.1.3 Measurements61





2.4.4.2.2.1.4 Structure Category	61
2.4.4.2.2.1.5 Construction Stage	61
2.4.4.2.2.1.6 Fire Zone	61
2.4.4.2.2.1.7 ULB Type	61
2.4.4.2.2.1.8 Fire NOC Type	61
2.4.4.2.2.2 Assessed Value	62
2.4.4.2.3 Generation of Assessment Notice	62
2.4.4.2.3.1 Assessment Notice	62
2.4.4.2.4 Generation of Inspection Notice	62
2.4.4.2.4.1 Inspection Notice	62
2.4.4.2.5 Site Inspection	62
2.4.4.2.5.1 Fire Inspector	62
2.4.4.2.5.2 Fire NOC Checklist	62
2.4.4.2.5.3 Inspection Entry	62
2.4.4.2.6 Revision of Assessment	63
2.4.5 Appellate	63
2.4.5.1 Grievance ID	63
2.4.5.2 Reason For Appeal	63
2.4.5.2.1 Inaccurate Details	64
2.4.5.2.2 Incorrect Fee Calculation	64
2.4.5.2.3 Incorrect Ownership	64
2.4.5.2.4 Other Reasons	64
2.4.5.3 Appellate Authority	64
2.4.5.4 Timeline for Appeal	64
2.4.5.5 Revised Assessment Notice	64
2.4.6 NOC Billing & Payment	64
2.4.6.1 Fire NOC Billing	65
2.4.6.1.1 Fire NOC Fee Bill	65
2.4.6.1.1.1 Bill ID	66
2.4.6.1.1.2 Billing Date	66





2.4.6.1.1.3 E	3ill Amount	66
2.4.6.1.1.3.2	1 Assessed Value	66
2.4.6.1.1.3.2	2 Arrears & Other allied Charges	66
2.4.6.1.1.3.3	3 Penalty	66
2.4.6.1.1.3.4	4 Interest	66
2.4.6.1.1.3.	5 Deductions	66
2.4.6.1.1.3.0		
2.4.6.1.1.3.		
	Due Date	
2.4.6.1.2 <b>De</b>	mand Collection Balance Register	67
2.4.6.2 <b>Dema</b>	nd Notice Generation	67
2.4.6.3 Bill An	nendment	67
2.4.6.4 Payme	ent	67
2.4.6.4.1 <b>Rec</b>	ceipt ID	67
2.4.6.4.2 Mc	ode of Payment	67
2.4.6.4.2.1	Digital Payment	67
2.4.6.4.2.2	Non-Digital payment	67
2.4.6.4.3 Pay	vment Date	67
2.4.6.4.4 <b>De</b>	mand Collection Balance Register	67
2.4.6.4.5 <b>Re</b> d	ceipt Register	68
2.4.7 Recovery		68
2.4.7.1 <b>Defau</b>	Iters Notice Generation	68
2.4.7.2 List of	Defaulters	68
2.4.7.3 Warra	ant Notice	68
2.4.8 Write-off		68
2.4.9 Approval &	& Certification	69
2.4.9.1 Fire N	OC ID	69
2.4.9.2 No Ob	ojection Certificate Issuance	69
2.4.9.3 Certifi	icate Issue Date	69
2.4.9.4 Fire N	OC Register	





2.4.9.5	SMS	S & Notifications	70
2.4.10 F	ire N	OC Monitoring	70
2.4.10.1	Rem	ninder Notice for Renewal	71
2.4.10.2	Site	Inspection	72
2.4.10.2	2.1	Fire Inspector	72
2.4.10.2	2.2	Fire NOC Checklist	72
2.4.10.2	2.3	Inspection Entry	72
2.4.10.3	Gen	eration of Show Cause Notice	72
2.4.10.4	Susp	pension	72
2.4.10.4	4.1	Time of Suspension	72
2.4.10.4	4.2	Reason for Suspension	72
2.4.10.5	Rest	toration	72
2.4.10.6	Can	cellation	73
2.4.10.6	6.1	Type of Cancellation	73
2.4.10	.6.1.1	Voluntary Cancellation	.73
2.4.10	.6.1.2	Cancellation by Force	.73
2.4.10.6	6.2	Reason for Cancellation	73
2.4.10	.6.2.1	Property Mismatch with Application	.73
2.4.10	.6.2.2	Documentation Gaps	.73
2.4.10	.6.2.3	Fire & Emergency Issues	.73
2.4.10	.6.2.4	Administrative/Legal Issues	.73
2.4.10.6	6.3	Cancellation Order	73
2.4.10.6	6.4	Cancellation Register	74
2.4.11 A	nalys	sis	74
2.4.11.1	By C	Certificate Status	74
2.4.11.2	By C	Demand Collection Balance	74
2.4.11.3	By A	Actual Turnaround Time	74
2.4.11.4	By F	ire NOC Channels	75
2.4.11.5	By C	Construction Stages	75





2.4.11.6	By Use
2.4.11.7	By Fire Protection Requirements
2.4.11.8	By Application Status
2.4.12 Ta	ax Payer Services
2.4.12.1	Duplicate Bill
2.4.12.2	Duplicate Fire NOC 76
2.4.12.3	No Due Certificate
2.4.12.4	Occupancy Certificate
2.5 Fire NO	C Reports & KPIs
2.5.1 Fire	NOC Reports
2.5.1.1	Fire NOC Register
2.5.1.2	List of Defaulters
2.5.1.3	Reports Showing Changes in Certificate Types
2.5.1.4	Demand Collection Balance Register
2.5.1.5	Receipt Register
2.5.1.6	Cancellation Register
2.5.2 KPIs	5
2.5.2.1	Digital Adoption
2.5.2.2	SLB Adherence
2.5.2.3	Bills to Demand Ratio
2.5.2.4	Fire NOC Approval Ratio
2.5.2.5	Percentage of Receipts Issued within SLB79
2.5.2.6	Collection Ratio
2.5.2.7	Top and Least Performers
Bibliography	
Appendix	



Ministry of Housing and Urban Affairs Government of India



# List of Images

Figure 1 Taxonomy of Fire NOC	
Figure 2 Taxonomy of Building Details	
Figure 3 Taxonomy of Type of Fire NOC	
Figure 4 Taxonomy of Certificate Status	
Figure 5 Taxonomy of Application Status	
Figure 6 Taxonomy of Fire NOC Request Type	40
Figure 7 Taxonomy of Billing Details	
Figure 8 Taxonomy of Payment Details	
Figure 9 Taxonomy of Fire NOC Checklist	
Figure 10 Taxonomy of Fire NOC Time	
Figure 11 Taxonomy of Fire NOC Channels	
Figure 12 Taxonomy of Fire NOC Stakeholders	
Figure 13 Taxonomy of Fire NOC Processes	51
Figure 14 Taxonomy of Application Creation	52
Figure 15 Taxonomy of Acknowledgement	53
Figure 16 Taxonomy of Application Billing & Payment	55
Figure 17 Taxonomy of Assessment	57
Figure 18 Taxonomy of Types of Assessment	58
Figure 19 Taxonomy of Method of Assessment	60
Figure 20 Taxonomy of Appellate	63
Figure 21 Taxonomy of Billing & Payment	65
Figure 22 Taxonomy of Recovery	68
Figure 23 Taxonomy of Approval & Certification	69
Figure 24 Taxonomy of Fire NOC Monitoring	71
Figure 25 Taxonomy of Analysis	74
Figure 26 Taxonomy of Tax Payer Services	75
Figure 27 Taxonomy of Reports & KPIs	77





# 1 Fire NOC Certificate

The fire services are state subject and has been included as a municipal function in the XII Schedule of the Constitution of India under Article 243 (W). It is therefore primarily the responsibility of the State Governments to ensure safety of life and property in their area of jurisdiction. States/Union Territories (UTs) are implementing fire safety measures either through the provisions as stipulated in the State Fire Services Acts or through their building bye-laws. The construction of any building such as public buildings, guest house, restaurants and fire safety preventive and curative measures thereof have to be ensured as per the norms and standards prescribed by the State Building Bye Laws/ Development Control Regulations of the States / UTs.

The Model Building Bye Laws 2016, issued by Ministry of Housing and Urban Affairs, have been prepared for guiding the States / UTs for revising their respective Building Bye Laws and it also contains a chapter on fire protection and fire safety requirements which prescribes the norms and standards for fire protection. Its effective enforcement is the responsibility of States/ UTs. The department of fire services in the States/UTs is one of the agencies to issue No Objection Certificate (NOC) to the building from fire and life safety aspects and it is for the State/UT Governments to provide stringent norms for issuing NOC for the same<sup>6</sup> (Ministry of Home Affairs, 2019).

#### 1.1 Background

As per municipal bye laws it is mandatory to seek prior approval from the concerned local body before the start of construction or post construction of any project within its jurisdiction. However, during the process of approval various other NOCs and approvals from autonomous bodies and ministries are required without which final local body approval cannot be obtained. These NOCs/approvals may vary from local body to local body. A ready reckoner for architects/planners is drafted and readily available at the ULBs in the form of checklists that may help the designers to incorporate the provisions required for approval.

As part of National Urban Digital Mission (NUDM), NIUA is also offering a platform UPYOG to states which offers Fire NOC Issuance functionality using Fire NOC module.

#### 1.2 Who is Responsible?

The Fire NOC is issued by the fire department at ULB after verifying and auditing the building's fire resistance and fire safety mechanism which should be at par with the fire safety standards and

<sup>&</sup>lt;sup>6</sup> Ministry of Home Affairs. (2019). Amendments In Building Bye-Laws to Improve Fire Safety. Rajya Sabha.





guidelines as mandated by the Building Bye Laws and/or National Building Codes and as prescribed by the State Government.

# 2 Taxonomy for Fire NOC

Taxonomy for Fire NOC tries to capture the most important entities, their properties, categories, subcategories, parameters, and specifications within this domain as well as other associated areas. Sub-sections in Section 2 also define all the key terms in the Fire NOC domain comprehensively.

A well-structured Fire NOC taxonomy helps by:

- ✓ Identification and regulation of NOC enabling effective enforcement and regulation
- ✓ Building accountability and ensuring transparency
- ✓ Building confidence among the citizens, encouraging them to abide with the regulations for their safety
- ✓ Identification and process key data elements to enable evidence-based decision & policy making



Ministry of Housing and Urban Affairs Government of India



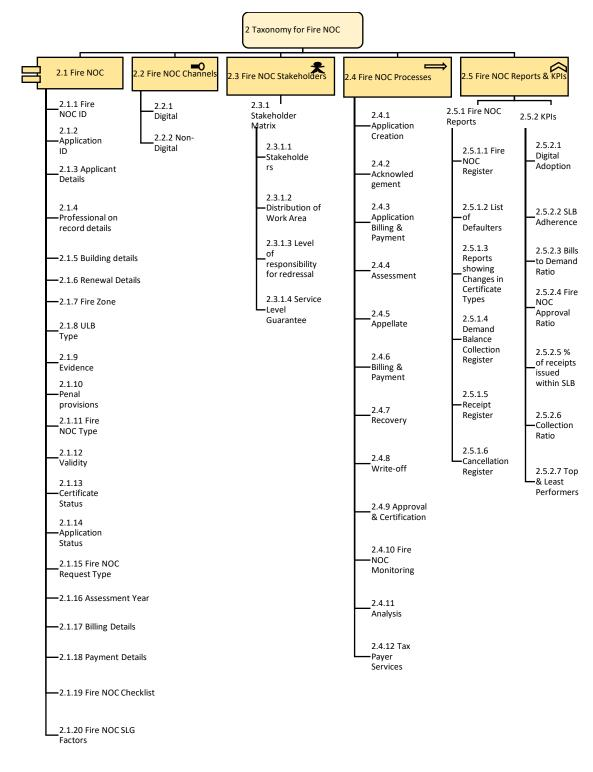


FIGURE 1 TAXONOMY OF FIRE NOC





#### 2.1 Fire NOC

Fire NOC is a document issued by the respective ULBs which certifies that a building is resistant and is unlikely to observe any fire related accidents. By meeting certain guidelines laid down by the fire department, an applicant can obtain NOC for any building. Sub-components in this section describe important components of a Fire NOC entity.

#### 2.1.1 Fire NOC ID

A Fire NOC ID is the unique identifier allotted to a Fire NOC document by the ULB for the purpose of NOC record management. Typically, the Fire NOC ID is generated after the completion of assessment, inspection of the property by the ULB officials, payment of Fire NOC fees by the applicant and subsequent approval by the ULB.

#### 2.1.2 Application ID

An Application ID is a unique application identifier that is generated after submitting the application form successfully. The application ID can be used to check status of the filled application, get duplicate bills, receipts etc.

#### 2.1.3 Applicant Details

Applicant details means the details of individual or group of individuals who holds the Fire NOCs for the building such as name of all partners, mobile numbers, addresses, age, proofs of identity, email ids, photographs and partnerships. It is recommended that automated authentication be incorporated with other government documents and services such as Aadhaar, PAN, etc.

#### 2.1.4 Professional on record details

This means the details of the professional of the building who is responsible for drafting or approving the building layout plan before submitting it to the ULB such as name of the professional, address of the professional, email id or mobile number of the professional etc. The professional could be fire safety expert, architect, designer etc.

#### 2.1.5 Building details

Building is any structure for whatsoever purpose and of whatsoever materials constructed and every part thereof whether used as human habitation or not and includes foundation, plinth, walls, floors, roofs, chimneys, plumbing and building services, fixed platforms, verandah, balcony, projection<sup>7</sup> (National Building Code Sectional Committee, CED 46, 2016).

<sup>&</sup>lt;sup>7</sup> National Building Code Sectional Committee, CED 46. (2016). National Building Code of India, Part 4 Fire & Life Safety. Bureau of Indian Standards.





Building details in a NOC includes physical attributes of the building such as area, built-up space, number of floors, etc. which are used during assessment process. A Fire NOC should be linked with property ID to fetch relevant property details from municipal property system and online building approval system respectively.

		2.1.5 Building c	letails					
2.1.5.1 2.1.5.2 PID Owner ip	ersh Use Occupancy Location	2.1.5.7.3 Parking Ar	lumber of Sa ocks leight ding loor	2.1.5.10 Construc tion Stages 2.1.5.10. 1 Pre- Construct ion 2.1.5.10.2 During Constructi 2.1.5.10.3 Constructi	Post	2.1.5.12 Building Permissi on ID	2.1.5.13 W&S Consum er ID	2.1.5.14 Electricity Consumer ID

FIGURE 2 TAXONOMY OF BUILDING DETAILS





#### 2.1.5.1 PID

A property ID (PID) or Property Tax Identification Number (PTIN) or Unique Property Identification Code (UPIC) is the unique identification number allotted to a property by the ULB for the purpose of property tax records. Typically, the PID/ PTIN is generated after the first-time enumeration of the property and its verification by the ULB officials.

#### 2.1.5.2 Ownership

Property ownership is the state or fact of exclusive rights and control over immovable property. Property may be owned by individuals or organizations.

#### 2.1.5.3 Use

The purpose to which a property is being put to use is again a vital characteristic that defines the entity 'Property'. It determines factors like the rate of property tax, Fire NOC etc. The usage of the building for which a Fire NOC is applied can be residential buildings, educational buildings, institutional building or any other as defined by the ULB rules.

#### 2.1.5.3.1 Residential Buildings

Residential buildings include any building in which sleeping accommodation is provided for normal residential purposes with or without cooking or dining or both facilities except as mentioned in section 2.1.5.3.5 of this document. These can be subdivided as follows<sup>8</sup> (National Building Code Sectional Committee, CED 46, 2016);

- Lodging or rooming houses
- One- or two-family private dwellings
- Dormitories
- Apartment houses (flats)
- Hotels
- Hotels (starred)

<sup>&</sup>lt;sup>8</sup> National Building Code Sectional Committee, CED 46. (2016). National Building Code of India, Part 4 Fire & Life Safety. Bureau of Indian Standards.





#### 2.1.5.3.2 Educational Buildings

These shall include any building used for school, college, other training institutions, for day care purposes involving assembly for instructions, education or recreation for not less than 20 students. These can be subdivided as follows<sup>9</sup> (National Building Code Sectional Committee, CED 46, 2016);

- Schools up to senior secondary levels
- All other/training institutes under single management with no less than 100 students

#### 2.1.5.3.3 Institutional Buildings

These shall include any building or part thereof which is used for purposes, such as medical or other treatment or care of persons suffering from physical or mental illness, disease or infirmity; care of infants, convalescents or aged persons and for penal or correctional detention in which the liberty of the inmates is restricted. Institutional buildings may provide sleeping accommodation for the occupants. These can be subdivided as follows<sup>10</sup> (National Building Code Sectional Committee, CED 46, 2016);

- Hospitals and sanatoria
- Custodial institutes
- Penal and mental institutes

#### 2.1.5.3.4 Assembly Buildings

These shall include any building or part of a building, where number of persons not less than 50 gather for amusement, recreation, social, religious, patriotic, civil, travel and similar purposes, for example, theaters, motion picture houses, assembly halls, museums, skating, rinks, gymnasiums, restaurants, places of worship, dance halls, club rooms, passenger stations and terminals of air, surface and marine public transportation services recreation piers and stadia etc. These can be subdivided as follows<sup>11</sup> (National Building Code Sectional Committee, CED 46, 2016);

- Buildings having a theatrical or motion picture or any other stage and fixed seats for over 1000 persons
- Buildings having a theatrical or motion picture or any other stage and fixed seats for up to 1000 persons

<sup>&</sup>lt;sup>9,10</sup>, National Building Code Sectional Committee, CED 46. (2016). National Building Code of India, Part 4 Fire & Life Safety. Bureau of Indian Standards.

<sup>&</sup>lt;sup>11</sup> National Building Code Sectional Committee, CED 46. (2016). National Building Code of India, Part 4 Fire & Life Safety. Bureau of Indian Standards





- Buildings without a permanent stage having accommodation for 300 or more persons but no permanent seating arrangement
- Buildings without a permanent stage having accommodation for less than 300 persons with no permanent seating arrangements
- All other structures including temporary structures designed for assembly of people not covered by other sub divisions
- Building having mixed occupancies providing facilities such as shopping, cinema theaters and restaurants
- All other structures elevated or underground, for assembly of people not covered

#### 2.1.5.3.5 Business Buildings

These shall include any building or part of a building which is used for transactions of business other than covered in section 2.1.5.3.1 of this document. These can be subdivided as follows<sup>12</sup> (National Building Code Sectional Committee, CED 46, 2016);

- Offices, banks, professional establishments, like offices of architects, engineers, doctors, lawyers and police stations
- Laboratories, research establishments, libraries and test houses
- Computer installations
- Telephone exchanges
- Broadcasting stations and TV stations

#### 2.1.5.3.6 Mercantile Buildings

These shall include any building or part of a building which is used as shops, stores, market, for display and sale of merchandise, either wholesale or retail. These can be subdivided as follows<sup>13</sup> (National Building Code Sectional Committee, CED 46, 2016);

- Shops, stores, departmental stores markets with area up to 500 m<sup>2</sup>
- Shops, stores, departmental stores markets with area more than 500m<sup>2</sup>
- Underground shopping centers, storage and service facilities incidental to sale of merchandise and located in the same building shall be included under this group

<sup>&</sup>lt;sup>12,13</sup> National Building Code Sectional Committee, CED 46. (2016). National Building Code of India, Part 4 Fire & Life Safety. Bureau of Indian Standards.





#### 2.1.5.3.7 Industrial Buildings

These shall include any building or part of a building or structure, in which products or materials of all kinds and properties are fabricated, assembled, manufactured or processed for example, assembly plants, industrial laboratories, dry cleaning plants, power plants, generating units, pumping stations, fumigation chambers, laundries, buildings or structures in gas plants, refineries, dairies and saw mills etc. These can be subdivided as follows<sup>14</sup> (National Building Code Sectional Committee, CED 46, 2016);

- Buildings used for low hazard industries
- Buildings used for moderate hazard industries
- Buildings used for high hazard industries

#### 2.1.5.3.8 Storage Buildings

These shall include any building or part of a building used primarily for the storage or sheltering (including servicing, processing or repairs incidental to storage) of goods, ware or merchandise (except those that involve highly combustible or explosive products or martials) vehicles or animals, for example warehouses, cold storage, freight depots, transit sheds, storehouses, truck and marine terminals, garages hangers, grain elevators, barns and stables. Storage properties are characterized by the presence of relatively small persons in proportion to the area<sup>15</sup> (National Building Code Sectional Committee, CED 46, 2016).

#### 2.1.5.3.9 Hazardous Buildings

These shall include any building or part of a building which is used for the storage, handling, manufacture or processing of highly combustible or explosive materials or products which are liable to burn with extreme rapidity and or which may produce poisonous fumes or explosions for storage, handling, manufacturing or processing which involve highly corrosive, toxic or noxious alkalis, acids or other liquids or chemicals producing flames, fumes and explosive, poisonous, irritant or corrosive gases; and for the storage, handling or processing of any material producing explosive mixtures of dust which result in the division of matter into fine particles subject to spontaneous ignition<sup>16</sup> (National Building Code Sectional Committee, CED 46, 2016).

#### 2.1.5.3.10 Mixed Land Use Building

A building partly used for non-residential activities and partly for residential purpose.

<sup>&</sup>lt;sup>14</sup> National Building Code Sectional Committee, CED 46. (2016). National Building Code of India, Part 4 Fire & Life Safety. Bureau of Indian Standards.
<sup>15</sup> National Building Code Sectional Committee, CED 46. (2016). National Building Code of India, Part 4 Fire & Life Safety. Bureau of Indian Standards

<sup>&</sup>lt;sup>16</sup> National Building Code Sectional Committee, CED 46. (2016). National Building Code of India, Part 4 Fire & Life Safety. Bureau of Indian Standards.





#### 2.1.5.3.11 Wholesale Establishment

An establishment wholly or partly engaged in wholesale trade and manufacture, wholesale outlets, including related storage facilities, warehouses and establishments engaged in truck transport, including truck transport booking agencies.

#### 2.1.5.4 Occupancy

The principal occupancy for which a building or a part of a building is used or intended to be used; for the purposes of classification of a building according to occupancy, occupancy shall be deemed to include the subsidiary occupancies which are contingent upon it<sup>17</sup> (National Building Code, 2016).

#### 2.1.5.5 Location

Location (address of the building) provides the particulars of the place where the building is situated such as ward, zone, tehsil in which the building is located, nearby fire station etc. It also indicates the GIS positioning of a property with respect to the urban base map.

#### 2.1.5.6 Year of Construction

This means the year in which the construction of the property mentioned in the Fire NOC application.

#### 2.1.5.7 Measurements

Measurements of a property are values discovered by measuring the corresponding size, shape and/or area of property. For a building whose Fire NOC is needed, applicant needs to provide information and evidence related to plot area, covered area, parking area, number of sanctioned towers, height of the building or any other measurements related to the building that are required for provisioning of fire & life safety.

#### 2.1.5.7.1 Plot Area

Plots to be used for high rise development should be located in an approved layout plan, comprehensive plans or sub division plans as prepared and approved by competent authorities/ as per policy of the Government of India / State Governments.<sup>18</sup> (Ministry of Housing and Urban Affairs, 2016).

<sup>&</sup>lt;sup>17</sup> National Building Code Sectional Committee, CED 46. (2016). National Building Code of India, Part 4 Fire & Life Safety. Bureau of Indian Standards. <sup>18,19</sup> Ministry of Housing and Urban Affairs. (2016). Model Building Bye-Laws. Ministry of Housing and Urban Affairs. From https://mohua.gov.in/upload/uploadfiles/files/Chap-7.pdf





#### 2.1.5.7.2 Covered Area

The ground area covered immediately above the plinth level covered by the building but does not include the space covered by<sup>19</sup> (Ministry of Housing and Urban Affairs, 2016):

- Garden, rockery, well and well structures, plant nursery, water pool, swimming pool (if uncovered), platform round a tree, tank, fountain, bench, chabutra with open top and unenclosed on sides by walls and the like;
- Drainage culvert, conduit, catch-pit, gully-pit, chamber, gutter and the like;
- Compound wall, gate, slide/ swing door, canopy, and areas covered by *chajja* or similar projections and staircases which are uncovered and open at least on three sides and also open to sky

#### 2.1.5.7.3 Parking Area

Total ground area covered by the building for parking facility inside the premises.

#### 2.1.5.7.4 Number of Sanctioned Towers/Blocks

This means number of towers or blocks sanctioned as per the building regulations, master plan or bye laws by the ULBs.

#### 2.1.5.7.5 Height of the Building

The vertical distance measured i) In the case of flat roofs from the average level of the front road and continuance to the highest point of the building. ii) In case of pitched roofs up to the point where the external surface of the outer wall intersects the finished surface of the sloping roof and iii) In the case of gables facing the road midpoint between the eaves level and the ridge. Architectural features serving no other function except that of decoration shall be excluded for the purpose of measuring heights. The height of the building shall be taken up to the terrace level for the purpose of fire safety requirement<sup>20</sup> (Ministry of Housing and Urban Affairs, 2016).

#### 2.1.5.7.6 Floor Area Ratio

The quotient obtained by dividing the combined covered area (plinth area) of all floors, excepting areas specifically exempted under these regulations, by the total area of the plot, viz.:

<sup>&</sup>lt;sup>20</sup> Ministry of Housing and Urban Affairs. (2016). Model Building Bye-Laws. Ministry of Housing and Urban Affairs. From https://mohua.gov.in/upload/uploadfiles/files/Chap-7.pdf





# $FAR = \frac{\text{Total covered area on all floors}}{1}$

Plot Area

#### 2.1.5.8 Surrounding Area Details

This means details of the surrounding area of the building such as open spaces, vertical openings, fire stop etc.

#### 2.1.5.9 Structure Category

The construction of the building based on type of materials, design which are important factors in making building resistant to a complete burn out and in preventing the rapid spread of fire, smoke or fumes which may contribute to the loss of lives and property.

#### 2.1.5.10 Construction Stage

This means current stage of construction of a building during which the Fire NOC is applied, such as pre-construction, during construction or post construction.

#### 2.1.5.10.1 Pre-Construction

The pre-construction phase includes creating a strategic plan for the project, creating a design, securing permits or entitlements, and gathering the labor and resources required for construction. The builder may apply for Fire NOC at this stage by submitting layout designs and plans.

#### 2.1.5.10.2 During Construction

The during construction phase is where the physical construction is ongoing. The builder may apply for Fire NOC at this stage by submitting layout designs and plans.

#### 2.1.5.10.3 Post Construction

The post-construction phase is where the physical construction is completed. The builder may apply for Fire NOC at this stage.

#### 2.1.5.11 Fire Protection Requirements

Fire Protection Requirements are measures and equipment as defined in National Building Codes or Fire Safety Acts, rules or regulations by the state or ULB such as firefighting equipment, wet wiser, first aids etc. Buildings shall be planned, designed and constructed to ensure fire safety and this shall be done in accordance with part IV Fire Protection of National Building Code of India, unless otherwise specified in these Bye-Laws.





# 2.1.5.12 Building Permission ID

Building Permission ID is a unique connection identifier for Building plan Approval of the building for which Fire NOC is applied. A Fire NOC ID should be linked with Building Permission ID to fetch relevant building details and green building provisions such as solar panels for electricity, rainwater harvesting etc. from municipal building plan registry and vice versa. This linking may also be used to identify revenue leakages.

# 2.1.5.13 W&S Consumer ID

Water & Sewerage (W&S) Consumer ID is a unique connection identifier for water & sewerage connection of the building for which Fire NOC is applied. A Fire NOC ID may be linked with W&S consumer ID to fetch relevant water connection details from municipal W&S registry and vice versa. This linking may also be used to identify revenue leakages.

# 2.1.5.14 Electricity Consumer ID

Electricity Consumer ID is a unique connection identifier for electricity connection of a building. A Fire NOC ID may be linked with electricity consumer ID to fetch relevant details from municipal electricity registry and vice versa. This linking may also be used to identify revenue leakages.

### 2.1.6 Renewal Details

These are details associated with the previous Fire NOC. The renewal of the NOC has to be done within a specific time frame a per the ULB. Renewal details may include:

- Old Fire NOC ID
- Property tax receipt
- Old Application ID
- Professional on record details

### 2.1.7 Fire Zone

The city or area under the jurisdiction of the authority shall for the purpose of Fire and Life Safety Code, be demarcated into the distinct zones, based on fire hazard inherent in the buildings and structures according to occupancy which shall be called as fire zones<sup>21</sup> (National Building Code Sectional Committee, CED 46, 2016). The number of fire zones in a city or area under the jurisdiction of the authority depends upon the existing layout, types of building construction, classification of existing building based on occupancy and expected future development of the city

<sup>&</sup>lt;sup>21</sup> National Building Code Sectional Committee, CED 46. (2016). National Building Code of India, Part 4 Fire & Life Safety. Bureau of Indian Standards.





or area. In larger cities, three fire zones may be necessary, while in smaller ones, one or two may be adequate.

# 2.1.8 ULB Type

Type of Urban Local Body as per the definition of MoHUA such as Nagar Panchayat, Municipal Council or Municipal Corporation<sup>22</sup> (Ministry of Housing and Urban Affairs, 2014).

### 2.1.9 Evidence

Proof of the building and owner details submitted during application of Fire NOC. These can be;

- Address proof of the building
- ID proof of the applicant
- Aadhaar card
- Layout plans of the building
- License details of professional on record

### 2.1.10 Penal Provisions

These are the penalties for violation or non-compliance of terms, provisions, rules, and regulations that are required to be followed by the registered entity. Some of the penalties for contravention of the provisions of the Fire NOC are stated below:

- If an entity violates the conditions of certificate or cause nuisance in the neighborhood or surrounding, then the certificate might be cancelled or revoked;
- The entity committing a breach of the terms of the certificate or applicable laws shall make it liable to pay prescribed penalty;
- A fine of 50% of the NOC fees may be levied in case of any delay in the certificate renewal process.
- An appropriate legal action can also be taken against the defaulting entity.

# 2.1.11 Fire NOC Type

Fire NOC Type means type of NOC based on the period of validity such as permanent Fire NOC, usually valid for the financial year, and provisional Fire NOC usually valid for shorter period of time.

<sup>&</sup>lt;sup>22</sup> Ministry of Housing and Urban Affairs. (2014). Urban and Regional Development Plans Formulation and Implementation (URDPFI) Guidelines. Ministry of Housing and Urban Affairs.




FIGURE 3 TAXONOMY OF TYPE OF FIRE NOC

# 2.1.11.1 Temporary Fire NOC

A temporary Fire NOC or provisional Fire NOC is the NOC applied for the validity of short period i.e., less than a financial year.

### 2.1.11.2 Permanent Fire NOC

A Permanent Fire NOC is the NOC applied for the validity of the financial year that can be renewed as per the Fire NOC guidelines.

#### 2.1.12 Validity

Validity is the time period through which a Fire NOC is valid.

#### 2.1.13 Certificate Status

This is the current status of validity of Fire NOC.

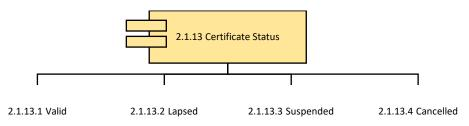


FIGURE 4 TAXONOMY OF CERTIFICATE STATUS

### 2.1.13.1 Valid

This is the status of Fire NOC when its within validity.

### 2.1.13.2 Lapsed

This is the status of Fire NOC when its beyond validity.





### 2.1.13.3 Suspended

This is the status of Fire NOC when its beyond validity if certificate issued is suspended for a reason by the ULB.

### 2.1.13.4 Cancelled

This is the status of Fire NOC when its beyond validity if certificate issued is cancelled for a reason by the ULB.

### 2.1.14 Application Status

This is the current status of Fire NOC application.




FIGURE 5 TAXONOMY OF APPLICATION STATUS

# 2.1.14.1 New

New application status means that a Fire NOC application has been filed.

# 2.1.14.2 Acknowledged

Acknowledged application status means that the Fire NOC application has been acknowledged by the ULB department.

### 2.1.14.3 Assigned

Assigned application status means that the Fire NOC application is assigned to inspection team and the inspection is in process.

### 2.1.14.4 Inspected

Inspected application status means that the Fire NOC inspection is completed.

# 2.1.14.5 Pending for Payment

Pending for payment application status means that that the Fire NOC application is pending for payment after successful inspection.





# 2.1.14.6 On-hold

On-hold application status means that the Fire NOC application is put on hold for a reason.

### 2.1.14.7 Approved

Approved application status means that the Fire NOC application is approved. A Fire NOC ID is generated in this case.

### 2.1.14.8 Rejected

Rejected application status means that the Fire NOC application is rejected after inspection.

### 2.1.15 Fire NOC Request Type

Request type is the classification of application is applied based on the nature of application.

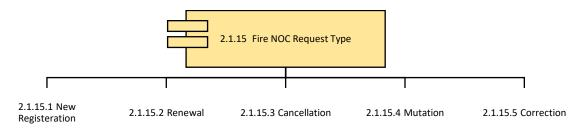


FIGURE 6 TAXONOMY OF FIRE NOC REQUEST TYPE

# 2.1.15.1 New Registration

New registration means an application for registration for fresh Fire NOC is to be submitted with requisite documents and registration & processing fee along with applicable Fire NOC fee.

### 2.1.15.2 Renewal

Renewal means the application to renew the Fire NOC for any kind of Fire NOC category. The renewal of the Fire NOC has to be done within a specific time frame a per the municipal authority.

# 2.1.15.3 Cancellation

Cancellation means an application type to cancel existing Fire NOC. The ULB officer, after receiving the application with required information, if not satisfied about its correctness will remove such establishment/buildings from the register of building approvals and cancel the Fire NOC.

### 2.1.15.4 Mutation

Mutation means an application type for transfer of title to existing Fire NOC.





### 2.1.15.5 Correction

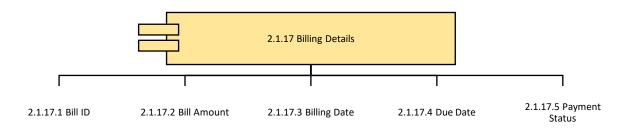
Correction means an application type for correction of building-related information of an existing Fire NOC.

### 2.1.16 Assessment Year

Assessment year is the year for which assessment was done for an obtained Fire NOC.

### 2.1.17 Billing Details

These are the details of bill generated during the process of application for a new NOC or while renewing an old NOC.



#### FIGURE 7 TAXONOMY OF BILLING DETAILS

# 2.1.17.1 Bill ID

Bill ID is a unique identifier that identifies applicant's bill for accounting purposes.

# 2.1.17.2 Bill Amount

An amount of money paid by the applicant during the application of the Fire NOC.

### 2.1.17.3 Billing Date

Billing date is the date on which bill is generated during the application process.

### 2.1.17.4 Due Date

Due date is the date on which the bill for a particular application (application fees or the bill for a particular NOC is due for the current assessment duration) is due for the new application. Upon non-payment of bill by the given due date, a surcharge may be levied on the initial demand by the imposition of a penalty.





### 2.1.17.5 Payment Status

Payment status is the status of payment against raised bill.

### 2.1.18 Payment Details

These are the details of payment made during the process of application for a new NOC or while renewing an old NOC.

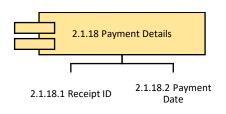


FIGURE 8 TAXONOMY OF PAYMENT DETAILS

### 2.1.18.1 Receipt ID

Receipt ID is a unique identifier which is generated once payment is completed and payment details are captured on accounting system.

### 2.1.18.2 Payment Date

The date on which the Fire NOC fees (application or NOC) is paid by the applicant.

#### 2.1.19 Fire NOC Checklist

Fire NOC checklist is a list of items, as names or tasks, for comparison, verification, or other checking purposes. These checklists can be pre construction checklists, post construction checklists, Inspection checklists and/or Owner's Checklist.

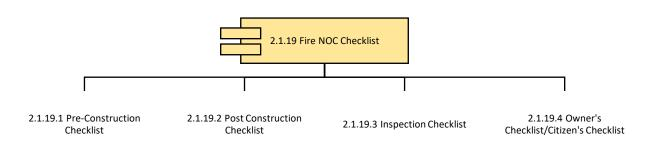


FIGURE 9 TAXONOMY OF FIRE NOC CHECKLIST





## 2.1.19.1 Pre-Construction Checklist

This means a list of items or tasks to compare or verify fire safety regulations at pre-construction stage.

### 2.1.19.2 Post Construction Checklist

This means a list of items or tasks to compare or verify fire safety regulations at post construction stage.

### 2.1.19.3 Inspection Checklist

Inspection checklist is used by ULB inspector to check conformance to relevant rules, safety measures and guidelines workforce, labor, any illegal activity, etc.

### 2.1.19.4 Owner's Checklist/Citizen's Checklist

This means a list of building fire safety related information that needs to be furnished by the owner/applicant during the application of the Fire NOC. The checklist is usually available at the website of ULB or at the ULB office for ready reference of the citizen.

### 2.1.20 Fire NOC SLG Factors

These are important time factors associated with a NOC application that determine the timeliness aspect of Fire NOC approval with respect to Service Level Guarantee (SLG) set by the ULB or state.



Ministry of Housing and Urban Affairs Government of India



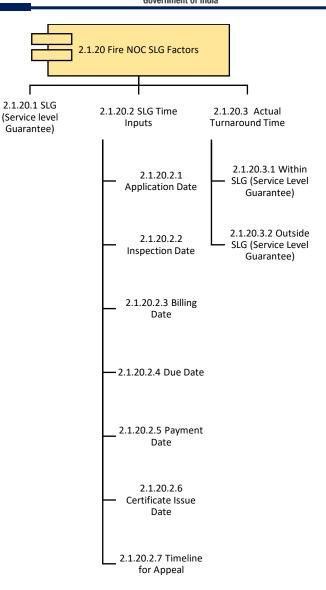


FIGURE 10 TAXONOMY OF FIRE NOC TIME

# 2.1.20.1 SLG (Service level Guarantee)

The maximum time that service departments expect to take to complete a Fire NOC process. Also called expected compliance time set by the ULB in citizen charter or any public disclosed document for a service in which it should be issued or managed. Public sharing of a comparative picture of various SLG in the municipal corporation may introduce competition to improve performance.

### 2.1.20.2 SLG Time Inputs

These are important dates that help capture service level compliances.





# 2.1.20.2.1 Application Date

Application is the date on which the application was first observed by the citizen.

### 2.1.20.2.2 Inspection Date

It is the date on which an inspection has been conducted by the ULB inspector.

### 2.1.20.2.3 Billing Date

Refer section 2.1.17.3.

### 2.1.20.2.4 Due Date

Refer section <u>2.1.17.4</u>.

### 2.1.20.2.5 Payment Date

Refer section 2.1.18.2.

### 2.1.20.2.6 Certificate Issue Date

Certificate issue date is the date on which Fire NOC ID was issued to the applicant by the ULB.

### 2.1.20.2.7 Timeline for Appeal

This is the timeline mentioned in an assessment notice by when an aggrieved person can appeal to the appellate authority.

### 2.1.20.3 Actual Turnaround Time

Actual Turnaround Time is the actual time taken by the ULB in which a Fire NOC is issued, cancelled, restored, renewed, or suspended.

### 2.1.20.3.1 Within SLG (Service level Guarantee)

When a Fire NOC is issued in the given SLG (Service Level Guarantee) without exceeding the time period defined.

# 2.1.20.3.2 Outside SLG (Service level Guarantee)

When a Fire NOC is issued beyond the SLG (Service Level Guarantee) exceeding the time period defined.





### 2.2 Fire NOC Channels

Channel / Mode / Method through which Fire NOC application is being registered by the citizen or information and response is shared by the ULBs.

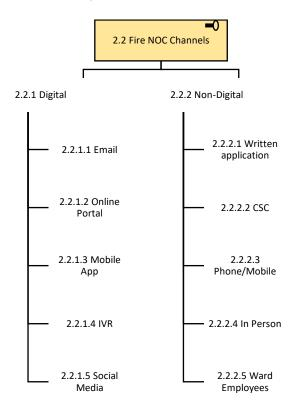


FIGURE 11 TAXONOMY OF FIRE NOC CHANNELS

#### 2.2.1 Digital

Digital means an electronic way to collect, store, process and transmit data in the desired form. In the context of Fire NOC, this refers to processes and corresponding data used by the authority and the individual for Fire NOC which is requested or generated in digital form for the purpose of recording, allocation, assessment, follow up, and appeal.

### 2.2.1.1 Email

Electronic media for transfer of messages and information through internet.

### 2.2.1.2 Online Portal

Web portals or web application refers to the websites developed for Fire NOC management. This broadly includes an assessment calculator, Fire NOC data, owner's information and facility to pay





the Fire NOC fees through payment gateways linked to the portals. These portals also include the websites developed by the National, State or ULB for e-governance service delivery.

# 2.2.1.3 Mobile App

A mobile application, also referred to as a mobile app or simply an app, is a computer program or software application designed to run on a mobile device such as a phone, tablet, or watch.

# 2.2.1.4 IVR

Interactive Voice Response (IVR) is a technology that allows humans to interact with a computeroperated phone system through the use of voice and DTMF tones input via a keypad. The call center operator will listen to the IVR recorded Fire NOC and register the same in the system. The call center operator may contact the citizen in case information provided is insufficient or any clarification required.

### 2.2.1.5 Social Media

Social media are interactive technologies that allow the creation or sharing/exchange of information, ideas, interests, and other forms of expression via virtual communities and networks such as Twitter, WhatsApp, Facebook etc.

### 2.2.2 Non-Digital

These are other means (non-digital) by which a request for Fire NOC is captured.

### 2.2.2.1 Written application

A written application refers to a channel for Fire NOC which includes an application in a prescribed Form/Format, addressing to Municipal Commissioner, requesting for new or renewal of Fire NOC.

# 2.2.2.2 CSC

Common Service centers are the access points for delivery of various services using Information and Communication Technology (ICT). CSCs were created under National E-government Project by the Government of India.

# 2.2.2.3 Phone/Mobile

Mobile telephone, also called mobile, is a portable device for connecting to a telecommunications network in order to transmit and receive voice, video, or other data.

### 2.2.2.4 In Person

A person/s can walk in to the municipal office/ ward office to submit their Fire NOC application.





## 2.2.2.5 Ward Employees

Ward employees are the employees of municipal council or municipal authority, concerned with administrative wards of the city. In terms of Fire NOC an application can be submitted through the respective ward employees where the Fire NOC is established.

### 2.3 Fire NOC Stakeholders

Fire NOC stakeholders are the stakeholders involved in planning, implementation and maintenance of Fire NOC function. Participation by all relevant stakeholders ensures sharing a common understanding and involvement in the decision-making process as well as accountability in urban governance. Participation by all stakeholders leads to empowerment and to joint ownership and harmonized access to information connecting multiple urban departments to serve citizens better.

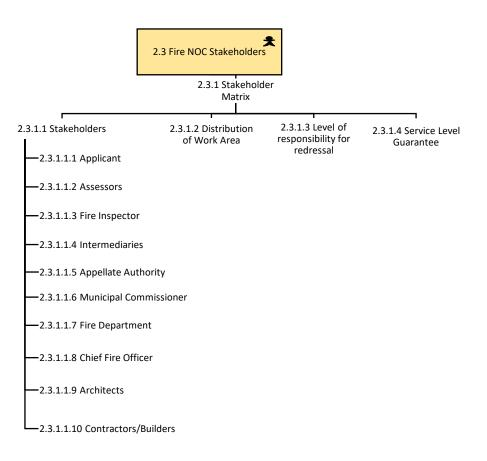


FIGURE 12 TAXONOMY OF FIRE NOC STAKEHOLDERS





## 2.3.1 Stakeholder Matrix

Stakeholder matrix captures distribution of work area, level of responsibility and Service Level Guarantee of various stakeholders within the ULB and/ or contracted organizations based on ward / locality/jurisdiction, service / issue category.

### 2.3.1.1 Stakeholders

This refers to the types of stakeholders who are involved in a Fire NOC system such as the citizen, assessor, inspectors, appellate authority and Municipal Commissioner.

# 2.3.1.1.1 Applicant

Applicant means the originator of the Fire NOC application who requests the service.

### 2.3.1.1.2 Assessors

An assessor is a ULB official who determines the value of a Fire NOC fee for revenue purposes. The value an assessor derives are used to calculate future Fire NOC rate.

### 2.3.1.1.3 Fire Inspector

A Fire Inspector is a person who has been appointed by a government department or agency to perform Fire NOC compliance and enforcement duties.

### 2.3.1.1.4 Intermediaries

Intermediary is the individual, group of persons (Volunteers) or organizations (NGOs, Trusts etc.) who initiated the Fire NOC request or application on the behalf of the originator who lacks the capacity to use any channels which are provided by the ULB. These Intermediaries should be registered with the ULBs in order to provide their services to the originator (who is either from marginalized section, illiterate or differently abled) and should not charge extra money from the originator.

The application submitted by the intermediaries for the originator who is capable of filling their own request will not be considered by the ULBs.

# 2.3.1.1.5 Appellate Authority

Appellate Authority is the authority or representative of the authority assigned to review the procedures and decisions or assessment of Fire NOC fee to make sure that the proceedings were fair and that the proper law/regulation are applied appropriately.





# 2.3.1.1.6 Municipal Commissioner

Commissioner of the ULB or municipal body means an officer appointed by the Government, and includes an Additional Director, a Joint Director, Deputy Director, or any other officer of the Government authorized by it to perform the functions of the Commissioner and Director of Municipal Administration.

# 2.3.1.1.7 Fire Department

The department of a local or municipal authority in charge of preventing and fighting fires.

# 2.3.1.1.8 Chief Fire Officer

Chief Fire Officer means the person in charge of a service as contemplated in section 5 of Fire Brigade Services Act of 1987. The Chief Fire Officer shall examine the plans to ensure that they are in accordance with the provisions of fire safety and means of escape as per these bye- laws and shall forward two sets of plans duly have signed for implementation to the building sanctioning authority.

# 2.3.1.1.9 Architects

Architects means a person whose name is for the time being entered in the register of Council of Architecture<sup>23</sup> (Council of Architecture, 1972). The architects may be responsible to design the building as per Fire and Life Safety Code, byelaws or any other building bye laws by the ULBs. The Architect of the project will be responsible for making provisions for fire protection and firefighting measure and for that they may consult an expert in this field, as in case of other professionals for structural, sanitary and others<sup>24</sup> (Ministry of Housing and Urban Affairs, 2016).

# 2.3.1.1.10 Contractors/Builders

Contractors are any person or organization with whom the ULB has entered into contract in relation with the construction works and/ or O&M requirements.

# 2.3.1.2 Distribution of Work Area

This refers to the ward and/or sectors within ULB for which each of the stakeholders are responsible for.

<sup>&</sup>lt;sup>23</sup> Council of Architecture. (1972). Architects Act. Ministry of Education, Government of India. From https://www.coa.gov.in/index1.php?lang=1&level=2&sublinkid=117&lid=130

<sup>&</sup>lt;sup>24</sup> Ministry of Housing and Urban Affairs. (2016). Model Building Bye-Laws. Ministry of Housing and Urban Affairs. From https://mohua.gov.in/upload/uploadfiles/Chap-7.pdf





# 2.3.1.3 Level of Responsibility for Redressal

In order to ensure that applications are resolved within the prescribed time norm, escalation levels of responsibility for redressal are mapped.

### 2.3.1.4 Service Level Guarantee

Refer section 2.1.20.1.

### 2.4 Fire NOC Processes

Fire NOC Processes are a series of actions or steps taken in order to achieve a timely delivery of Fire NOCs by the ULBs such as Fire NOC application creation, assessment, suspension, restoration, cancellation, appellate, billing, approval & certification.

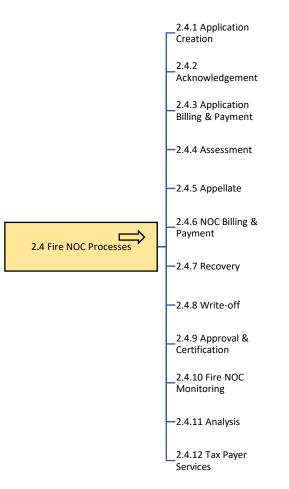


FIGURE 13 TAXONOMY OF FIRE NOC PROCESSES





### 2.4.1 Application Creation

A process by which an application is created for Fire NOC at the municipal authority such as new Fire NOC, renewal of Fire NOC, or transfer of Fire NOC. Application status in this case is new.

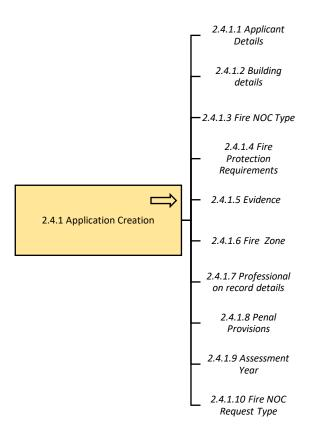


FIGURE 14 TAXONOMY OF APPLICATION CREATION

#### 2.4.1.1 Applicant Details

Refer section 2.1.3.

2.4.1.2 Building Details

Refer section 2.1.5.

2.4.1.3 Fire NOC Type

Refer section 2.1.11.

2.4.1.4 Fire Protection Requirements

Refer section 2.1.5.11





2.4.1.5 Evidence

Refer section 2.1.9.

2.4.1.6 Fire Zone

Refer section 2.1.7.

2.4.1.7 Professional on Record Details

Refer section 2.1.4.

2.4.1.8 Penal Provisions

Refer section 2.1.10.

2.4.1.9 Assessment Year

Refer section 2.1.16.

2.4.1.10 Fire NOC Request Type

Refer section 2.1.15.

#### 2.4.2 Acknowledgement

The process to acknowledge the new registration/renewal by the ULBs. An acknowledgement slip or receipt is generated post acknowledgement of the application. An application ID is generated in this case. Acknowledgement may be automatic or manual (if the Fire NOC request is received through non-digital channel). Application status post acknowledgment is changed to acknowledged.

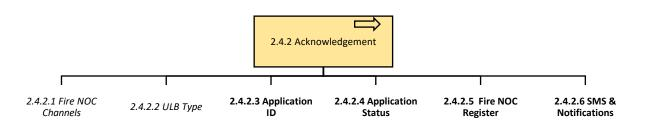


FIGURE 15 TAXONOMY OF ACKNOWLEDGEMENT





2.4.2.1 Fire NOC Channels

Refer section 2.2.

2.4.2.2 ULB Type

Refer section 2.1.8.

### 2.4.2.3 Application ID

Refer section 2.1.2.

### 2.4.2.4 Application Status

Refer section 2.1.14.

### 2.4.2.5 Fire NOC Register

Refer section 2.5.1.1.

### 2.4.2.6 SMS & Notifications

These are the notifications sent to citizens informing them about the Fire NOC being registered on system.

### 2.4.3 Application Billing & Payment

Application Billing & Payment is the process of generating bill (demand) against a new application by the ULB and subsequent payment of the same by the applicant.

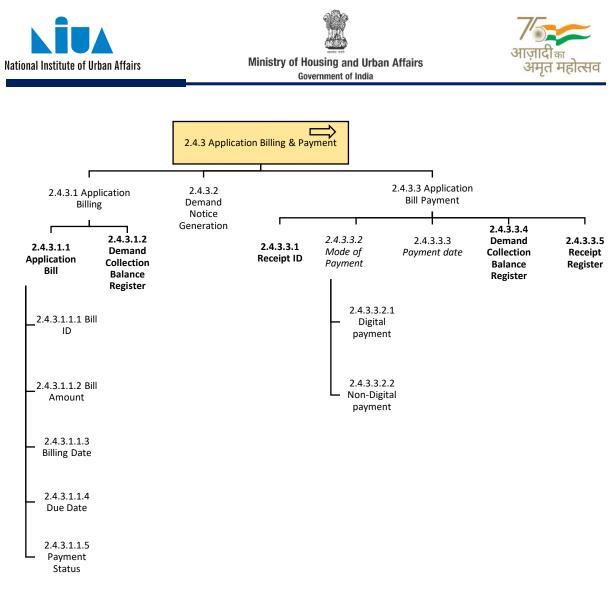


FIGURE 16 TAXONOMY OF APPLICATION BILLING & PAYMENT

### 2.4.3.1 Application Billing

The process by which an application bill is generated during the process of a new application.

### 2.4.3.1.1 Application Bill

It is the initial bill generated for the application/inspection fee for the applied NOC. Inspection bill constitutes of application processing fee and inspection fee amount.

#### 2.4.3.1.1.1 Bill ID

Refer section <u>2.1.17.1</u>.

#### 2.4.3.1.1.2 Bill Amount

Refer section 2.1.17.2.





The fee and application processing fee are included in the overall fee calculation. ULB may ask for inspection fees to be based on number of times inspection is done.

### 2.4.3.1.1.3 Billing Date

Refer section 2.1.17.3.

2.4.3.1.1.4 Due Date

Refer section <u>2.1.17.4</u>.

2.4.3.1.1.5 Payment Status

Refer section <u>2.1.17.5</u>.

### 2.4.3.1.2 Demand Collection Balance Register

Refer section 2.5.1.4.

### 2.4.3.2 Demand Notice Generation

This is the process in which bill (demand) is generated and served to the applicant.

### 2.4.3.3 Application Bill Payment

Payment is the voluntary tender of money or its equivalent paid by citizen against the bill generated.

### 2.4.3.3.1 Receipt ID

Refer section <u>2.1.18.1</u>.

### 2.4.3.3.2 Mode of Payment

It means mode of payment of bill amount by the applicant.

### 2.4.3.3.2.1 Digital payment

A digital payment occurs when the payment for processing the application and NOC fees could be done via digital and electronic medium, such as using debit card, credit card, payment gateway etc.

### 2.4.3.3.2.2 Non-Digital payment

Non-digital payment refers to the mode of payment of money in physical form like cash, demand draft, cheque etc.





### 2.4.3.3.3 Payment Date

Refer section <u>2.1.18.2</u>.

# 2.4.3.3.4 Demand Collection Balance Register

Refer section 2.5.1.4.

### 2.4.3.3.5 Receipt Register

Refer section 2.5.1.5.

### 2.4.4 Assessment

The process by which the documents were scrutinized by the fire department with the support of other related departments. The assessment is conducted online or offline by the fire officer assigned based on the location/area. Application status in this case is assigned

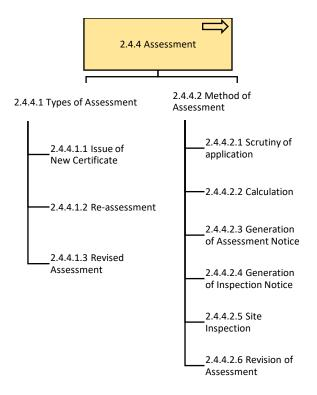


FIGURE 17 TAXONOMY OF ASSESSMENT

### 2.4.4.1 Types of Assessment

Types of assessment is the classification of assessment processes undertaken to provide Fire NOC service.

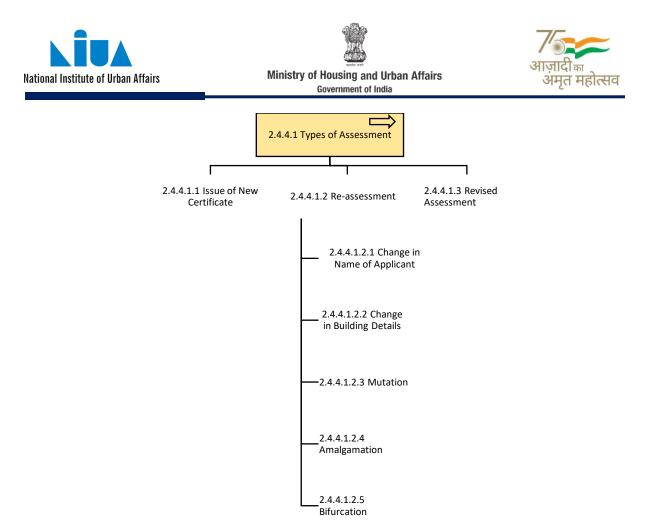


FIGURE 18 TAXONOMY OF TYPES OF ASSESSMENT

#### 2.4.4.1.1 Issue of New Certificate

Assessment process undertaken while issuing a certificate for the first time.

#### 2.4.4.1.2 Re-Assessment

Assessment process undertaken to determine new fee based on the change in the usage of an existing Fire NOC or change in the building details.

#### 2.4.4.1.2.1 Change in Name of Applicant

Assessment process undertaken during change in name of applicant.

#### 2.4.4.1.2.2 Change in Building Details

Assessment process undertaken during change in building details which is mentioned in the Fire NOC.





### 2.4.4.1.2.3 Mutation

Assessment process undertaken during transfer of Fire NOC from one owner to another owner.

### 2.4.4.1.2.4 Amalgamation

Assessment process undertaken when two or more NOCs are merged into a single NOC with a Single or Joint owner.

# 2.4.4.1.2.5 Bifurcation

Assessment process undertaken when a NOC is bifurcated into two or more Fire NOCs.

### 2.4.4.1.3 Revised Assessment

Assessment process undertaken during changing the assessed value for a Fire NOC based on the periodic increase in rates (based on Local acts) or based on noticed changes in the Fire NOC factors. Revised assessment may also take place after appellate decision to change the Fire NOC fees amount.

### 2.4.4.2 Method of Assessment

This means different methods undertaken to assess the Fire NOC application based on Fire NOC factors.



Ministry of Housing and Urban Affairs Government of India



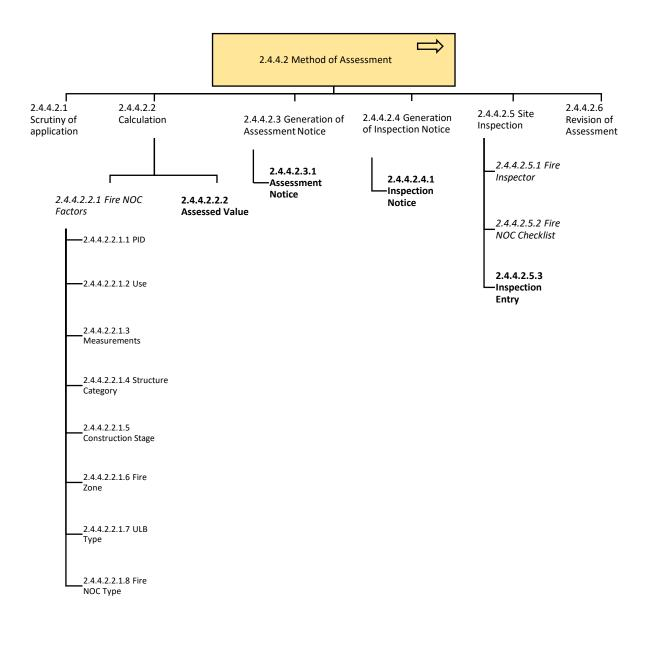


FIGURE 19 TAXONOMY OF METHOD OF ASSESSMENT

#### 2.4.4.2.1 Scrutiny of Application

It is the assessment conducted on the application as soon as it is been applied by the citizen and the scrutiny is conducted by the assessing officer. During the initial assessment scrutiny of documents may be done by the ULB officials and appropriate inspection fees, NOC fees and inspection notice are generated.





### 2.4.4.2.2 Calculation

Calculation is the process of calculating the fees for applied Fire NOC based on the specified criteria as mention in the State Municipal Acts or as decided by the Municipal Commissioner. Fire NOC calculation process comprises the use of any one or combination of methods using various attributes of Fire NOC such as Fire NOC type, building details, construction stages, fire zone, Fire NOC request type and any other related amount to calculate Fire NOC bill amount.

### 2.4.4.2.2.1 Fire NOC Factors

These are the factors associated with a Fire NOC and used in various Fire NOC processes like assessment, calculation of tax and billing.

2.4.4.2.2.1.1 PID
Refer section 2.1.5.1.
2.4.4.2.2.1.2 Use
Refer section 2.1.5.3.
2.4.4.2.2.1.3 Measurements
Refer section 2.1.5.7.
2.4.4.2.2.1.4 Structure Category
Refer section 2.1.5.9.
2.4.4.2.2.1.5 Construction Stage
Refer section 2.1.5.10.
2.4.4.2.2.1.6 Fire Zone
Refer section 2.1.7.
2.4.4.2.2.1.7 ULB Type
Refer section 2.1.8.

2.4.4.2.2.1.8 Fire NOC Type

Refer section 2.1.11.





# 2.4.4.2.2.2 Assessed Value

For the purpose of Fire NOC fee, a building is assessed over its location, type, height, design, Floor Area Ratio (FAR) etc. This ascertained price is known as assessed value. Assessed value is converted to Fire NOC fee (demand) once inspection is completed and Fire NOC factors are verified. This may include inspection fee value.

### 2.4.4.2.3 Generation of Assessment Notice

This is the process in which assessment notice is generated and shared with the applicant.

# 2.4.4.2.3.1 Assessment Notice

Assessment notice is the notice served to the applicant indicating the assessed value of Fire NOC assessed on basis of the Fire NOC factors. This notice is not considered as the final bill. The assessment notice is the interim notice to confirm the fee of the Fire NOC.

### 2.4.4.2.4 Generation of Inspection Notice

This is the process in which Inspection notice is generated and shared with the applicant.

### 2.4.4.2.4.1 Inspection Notice

Inspection notice is the notice served to the applicant notifying them about the planned time of inspection-by-inspection officer.

#### 2.4.4.2.5 Site Inspection

It is the ground inspection conducted post scrutiny of application, an ULB Inspector is assigned to verify the application details viz-a-viz building details with respect to conformance to inspection checklist.

#### 2.4.4.2.5.1 Fire Inspector

Refer section 2.3.1.1.3

#### 2.4.4.2.5.2 Fire NOC Checklist

Refer section 2.1.19.

#### 2.4.4.2.5.3 Inspection Entry

It means reporting the details of inspection post ground inspection by the inspector such as inspection time, details, notes etc. Application status in this case is inspected or rejected.



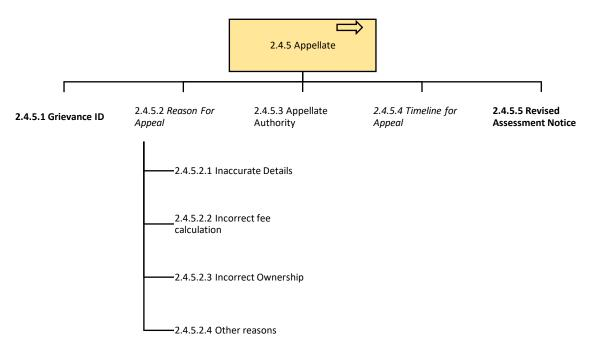


### 2.4.4.2.6 Revision of Assessment

Revised assessment notice is the notice served to the applicant indicating the revised assessed value of Fire NOC assessed on basis of the actual ground inspection. Thereafter a revised assessment notice is shared with the applicant.

### 2.4.5 Appellate

Appellate is the process followed after the assessment are presented and the applicant is aggrieved by the fixation or the charging of the Fire NOC fees. The appeal process is initiated with a simple appeal letter or through Fire NOC application.



#### FIGURE 20 TAXONOMY OF APPELLATE

### 2.4.5.1 Grievance ID

Grievance ID is a unique identifier allotted to the grievance by the ULB for the purpose of grievance recording, allocation, assessment, follow up, and appeal.

### 2.4.5.2 Reason For Appeal

Reason for appeal is the reason as captured in assessment notice or bill because of which an aggrieved person appeals to the appellate authority for necessary action.





### 2.4.5.2.1 Inaccurate Details

This means the aggrieved person has appealed given the reason of inaccurate details such as incorrect name, building details, NOC type etc. in an assessment notice.

### 2.4.5.2.2 Incorrect Fee Calculation

This means the aggrieved person has appealed given the reason of incorrect fee calculation in an assessment notice.

### 2.4.5.2.3 Incorrect Ownership

This means the aggrieved person has appealed given the reason of incorrect ownership in an assessment notice.

### 2.4.5.2.4 Other Reasons

This means the aggrieved person has appealed given the any other reason as per the assessment notice.

#### 2.4.5.3 Appellate Authority

Refer section 2.3.1.1.4

#### 2.4.5.4 Timeline for Appeal

Refer section <u>2.1.20.2.7</u>.

### 2.4.5.5 Revised Assessment Notice

Revised assessment notice is the notice served to the applicant indicating the revised assessed value of Fire NOC assessed on basis of the revised assessment.

### 2.4.6 NOC Billing & Payment

NOC billing & payment is the process of generating bill (demand) against the calculated and approved Fire NOC fee by the ULB and subsequent payment of the same by the applicant.



Ministry of Housing and Urban Affairs Government of India



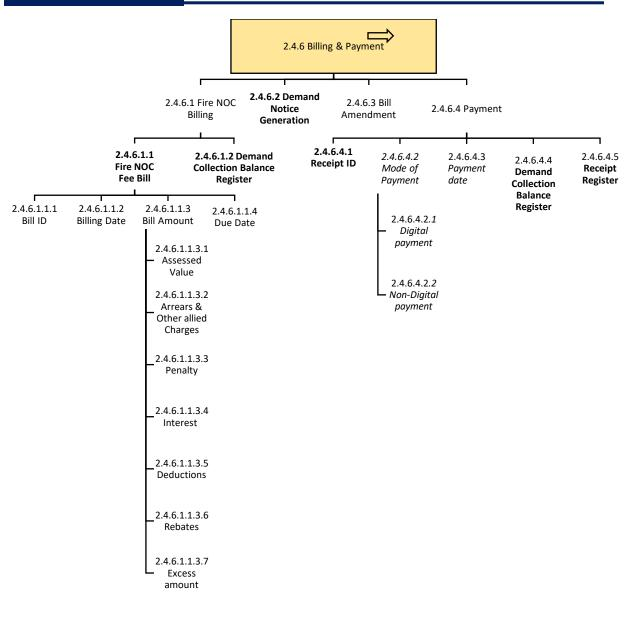


FIGURE 21 TAXONOMY OF BILLING & PAYMENT

#### 2.4.6.1 Fire NOC Billing

The process by which a Fire NOC fee bill is generated based on Fire NOC factors post assessment and verification of the application. Application status in this case is pending for payment.

### 2.4.6.1.1 Fire NOC Fee Bill

It means the final bill generated in reference to Fire NOC application based on assessed value for the certificate.





2.4.6.1.1.1 Bill ID

Refer section 2.1.17.1.

2.4.6.1.1.2 Billing Date

Refer section <u>2.1.17.3</u>.

2.4.6.1.1.3 Bill Amount

Refer section 2.1.17.2.

2.4.6.1.1.3.1 Assessed Value

Refer section <u>2.4.4.2.2.2.</u>

### 2.4.6.1.1.3.2 Arrears & Other allied Charges

Arrears are defined as previous year's and/or unpaid bill amount or Fire NOC fees.

#### 2.4.6.1.1.3.3 Penalty

The amount of extra money the citizen has to pay for failing to adhere to Fire NOC rules and/or/laws, timelines.

#### 2.4.6.1.1.3.4 Interest

The amount collected above Fire NOC bill in the event of late payment. It is usually determined at a particular rate of Fire NOC.

#### 2.4.6.1.1.3.5 Deductions

Deductions is the component of Fire NOC fee which has been deducted from the gross fee in lieu of advance or any other exemptions made subject to the rules of assessment of Fire NOC application.

#### 2.4.6.1.1.3.6 Rebates

Discount given to the citizen for paying Fire NOC bill in advance or before end of the statutory period or for undertaking certain listed activities as per the applicable rules.

#### 2.4.6.1.1.3.7 Excess amount

This means any other amount that may be added in the bill as per assessment, rule or law.





### 2.4.6.1.1.4 Due Date

Refer section <u>2.1.17.4</u>.

### 2.4.6.1.2 Demand Collection Balance Register

Refer section 2.5.1.4

### 2.4.6.2 Demand Notice Generation

Refer section 2.4.3.2.

### 2.4.6.3 Bill Amendment

Bill amendment is the process of amending Fire NOC bill when applicant notices a discrepancy in the calculation of the bill and submits a request for amendment or when the ULB realizes discrepancy in the calculation of bill and amends it.

#### 2.4.6.4 Payment

Payment is the voluntary tender of money or its equivalent paid by applicant against the bill generated.

#### 2.4.6.4.1 Receipt ID

Refer section 2.1.18.1.

#### 2.4.6.4.2 Mode of Payment

Refer section 2.4.3.3.2.

2.4.6.4.2.1 Digital Payment

Refer section <u>2.4.3.3.2.1</u>.

#### 2.4.6.4.2.2 Non-Digital payment

Refer section <u>2.4.3.3.2.2</u>.

2.4.6.4.3 Payment Date

Refer section <u>2.1.18.2</u>.

#### 2.4.6.4.4 Demand Collection Balance Register

Refer section 2.5.1.4.





### 2.4.6.4.5 Receipt Register

Refer section 2.5.1.5.

#### 2.4.7 Recovery

Recovery means, recovery of fees from the applicant or defaulters. In some cases, recovery may be in terms of impounding any movable or immovable asset of the defaulter. Few methods of recovery in Fire NOC are:

- by presenting a bill
- by serving a written notice of demand
- by a suit

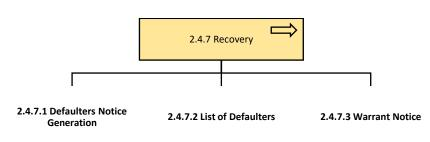


FIGURE 22 TAXONOMY OF RECOVERY

# 2.4.7.1 Defaulters Notice Generation

This means generation and service of notice to the defaulters who have not paid the Fire NOC bill by the due date. In these cases, bills are amended to include penalties or late fee for defaulting.

### 2.4.7.2 List of Defaulters

Refer section 2.5.1.2.

#### 2.4.7.3 Warrant Notice

Warrant notice is the bill that is served by the authority on the service seeker for recovery.

#### 2.4.8 Write-off

Write-Off of Fire NOC fee is the process of deductions or exemptions of fee, in compliance with any law, or through the guidelines of the ULB or the court of law.





### 2.4.9 Approval & Certification

The process of approving the applied application for Fire NOC post assessment and inspection and issues Fire NOC by the municipal commissioner of the ULBs. Application status in this case is approved.

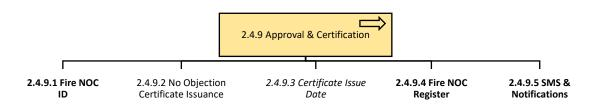


FIGURE 23 TAXONOMY OF APPROVAL & CERTIFICATION

### 2.4.9.1 Fire NOC ID

Refer section 2.1.1.

### 2.4.9.2 No Objection Certificate Issuance

This means issuing No Objection Certificate post assessment and approval of Fire NOC application. It is recommended that the certificates should be digitally or manually signed by the relevant ULB officer such as Commissioner or Deputy Commissioner etc. along with water marked with ULB or relevant logo as per the ULB rules and/or regulations. It is also recommended to add digitally signed certificates into DigiLocker<sup>25</sup> to make it easier to access and integrate with other services.

### 2.4.9.3 Certificate Issue Date

Refer section <u>2.1.20.2.6</u>.

<sup>&</sup>lt;sup>25</sup> "DigiLocker" means the Government owned and operated web and mobile based hosting of Digital Locker system. **Digital Locker System.**– (1) For the purpose of providing preservation and retention of machine readable, printable, shareable, verifiable and secure State or Central department or agency or body corporate issued electronic records, the Government and other service providers to provide a Digital Locker system of limited electronic storage to all users.

<sup>(2)</sup> The Government through Digital Locker authority and in accordance with the technical standards as laid down by the DeitY from time to time shall provide for the administration of Digital Locker system.

<sup>(3)</sup> Subject to sub-rule (1), the Digital Locker system shall act as web and mobile based portal for State or Central department or agency or body corporate issued electronic records maintained in a prescribed format.





### 2.4.9.4 Fire NOC Register

Refer section 2.5.1.1.

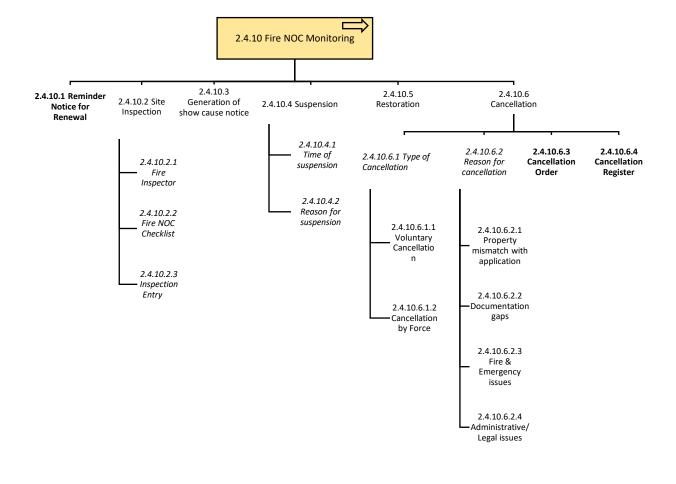
### 2.4.9.5 SMS & Notifications

Refer section 2.4.2.6.

### 2.4.10 Fire NOC Monitoring

Fire NOC monitoring is the monitoring process undertaken by the ULB officials from the time a Fire NOC application is lodged on system until it's approved and remains valid. The NOCs and associated revenue are monitored based on purpose of Fire NOC, Service Level Benchmarks, building type, regulation purpose and need for renewal.







#### 2.4.10.1 Reminder Notice for Renewal

The process of issuing a notice for renewal by the ULBs to the applicant for renewal of expired certificate. The notice may be issued via SMS, Email, or by sending physical letter to the owner of the NOC.





### 2.4.10.2 Site Inspection

Site Inspection is the process by the ULB officials to check that the building is carrying out safety measures and guidelines. This form of inspection may occur whenever the ULB find suitable. Show Cause Notice can be issued to the applicant if they violate the rules or if a complaint is raised against them.

2.4.10.2.1 Fire Inspector

Refer section 2.3.1.1.3

2.4.10.2.2 Fire NOC Checklist

Refer section 2.1.19

2.4.10.2.3 Inspection Entry

Refer section <u>2.4.4.2.5.3.</u>

# 2.4.10.3 Generation of Show Cause Notice

The process of issuing a show cause notice to Fire NOC owners who have offended any rule and/or regulations as per the ULB. The notice is served to give an opportunity to defend the charges made against the Fire NOC owner by explanations and reasons in writing and/or by personal hearing. If the offender justified the charges/actions then the charges will be dropped. NOCs of owners who fail to justify the charges will be suspended by the ULB.

# 2.4.10.4 Suspension

The process by which a valid Fire NOC is suspended by the ULB by giving a reason for suspension.

# 2.4.10.4.1 Time of Suspension

This means recording of the time at which the certificate has been suspended by the ULB.

### 2.4.10.4.2 Reason for Suspension

This means recording the reason for which the certificate has been suspended by the ULB.

### 2.4.10.5 Restoration

The process by which the applicant may restore a previously expired NOC.





### 2.4.10.6 Cancellation

The process of cancelling the certificate for the owners. The cancellation of NOC is issued when there is no satisfactory response received from the owner for which show cause notice was issued.

# 2.4.10.6.1 *Type of Cancellation*

Type of cancellation captures classification of Fire NOC cancellation such as voluntary cancellation or cancellation by force.

### 2.4.10.6.1.1 Voluntary Cancellation

This means cancellation of application by the applicant.

### 2.4.10.6.1.2 Cancellation by Force

This means cancellation of application or NOC by force by giving reason for cancellation such as safety issues, legal issues, documentation gaps or any other reason.

### 2.4.10.6.2 Reason for Cancellation

ULBs may cancel the application by providing relevant reasons, if applicant didn't respond to show cause notice on time.

### 2.4.10.6.2.1 Property Mismatch with Application

ULB may cancel the application if the property use mentioned in application didn't match during site inspection.

#### 2.4.10.6.2.2 Documentation Gaps

ULB may cancel the application if there are any documentation gaps in the application submitted post show cause notice.

#### 2.4.10.6.2.3 Fire & Emergency Issues

ULB may cancel the application if the assessing officer or inspection officer reported any fire & emergency issue.

#### 2.4.10.6.2.4 Administrative/Legal Issues

ULB may cancel the application if there are any administrative/legal issues.

### 2.4.10.6.3 Cancellation Order

A cancellation order is generated post cancellation of the application or Fire NOC.



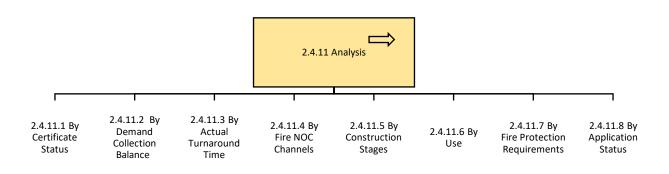


# 2.4.10.6.4 Cancellation Register

Refer section <u>2.5.1.6</u>.

### 2.4.11 Analysis

Fire NOC analysis is the process through which all Fire NOC applications are analyzed to check quality of service and become aware of (and eventually rectify) any deficiency in services. This helps in improving the efficiency, accountability, responsiveness and transparency of a ULB, ultimately leading to improvement in service delivery.





### 2.4.11.1 By Certificate Status

Refer section 2.1.13

#### 2.4.11.2 By Demand Collection Balance

Refer section 2.5.1.4

#### 2.4.11.3 By Actual Turnaround Time

Refer section 2.1.20.3.





### 2.4.11.4 By Fire NOC Channels

Refer section 2.2

2.4.11.5 By Construction Stages

Refer section 2.1.5.10.

2.4.11.6 By Use

Refer section 2.1.5.3.

2.4.11.7 By Fire Protection Requirements

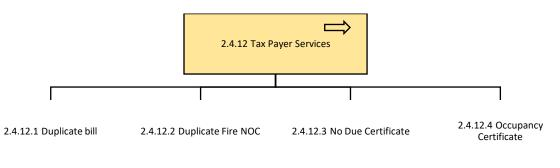
Refer section 2.1.5.11

### 2.4.11.8 By Application Status

Refer section 2.1.14.

### 2.4.12 Tax Payer Services

These are the services availed to all tax payers in a municipality. In the context of Fire NOC these are no due certificate, duplicate bills, occupancy certificates and duplicate certificates.



#### FIGURE 26 TAXONOMY OF TAX PAYER SERVICES

### 2.4.12.1 Duplicate Bill

These are duplicate copies of bill that an applicant can ask for.





# 2.4.12.2 Duplicate Fire NOC

These are duplicate copies of certificate that an applicant can ask for and/or these can be accessed on DigiLocker by the citizen post signing in DigiLocker as per prescribed rules (Department of Electronices and Information Technology, 2016)<sup>26</sup>.

# 2.4.12.3 No Due Certificate

No Dues Certificate (NDCs) is a certification provided to the citizen by the ULB confirming and testifying that the asset / property held by them is free from any encumbrances.

# 2.4.12.4 Occupancy Certificate

A certificate of occupancy is a document issued by a ULB or building department certifying a building's compliance with applicable building codes and other laws, and indicating it to be in a condition suitable for occupancy.

### 2.5 Fire NOC Reports & KPIs

Fire NOC Reports and KPIs are document that presents information in an organized format for various stakeholders especially in the form of an official document, after thorough investigation or consideration by an appointed person or body at the ULB.

<sup>&</sup>lt;sup>26</sup> Department of Electronics and Information Technology. (2016). Information Technology (Preservation and Retention of Information by Intermediaries Providing Digital Locker Facilities) Rules, 2016. Ministry Of Communications and Information Technology.



Ministry of Housing and Urban Affairs Government of India



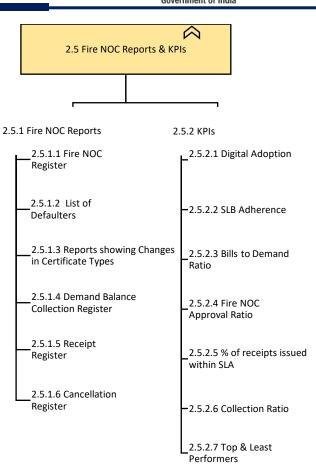


FIGURE 27 TAXONOMY OF REPORTS & KPIS

#### 2.5.1 Fire NOC Reports

The Fire NOC Reports notifies the ULBs about the complete information of all Fire NOCs which are raised through various governance channels. These reports should be maintained by the ULBs.

#### 2.5.1.1 Fire NOC Register

Fire NOC register provides the information about the total number of Fire NOC that are registered to their respective ULBs. The NOCs issued is categorized based on the applicant's name and occupant name and this report gives the clear idea about the details like number of certificates, number of new certificates, number of certificates renewed, number of pending certificates for renewal, inspection details and amount collected.





# 2.5.1.2 List of Defaulters

List of Defaulters or Defaulter register provide details of Fire NOC defaulters, as on date. Defaulter is a person or body that has not paid last or previous Fire NOC bills. This covers assessment number, owner details, building details, demand year and arrears.

# 2.5.1.3 Reports Showing Changes in Certificate Types

Reports showing changes in NOC types as based on change in Fire NOC requests, date of requests, status of requests etc.

### 2.5.1.4 Demand Collection Balance Register

This report provides details about Demand, Collection, Balance and Collection Percentage details.

### 2.5.1.5 Receipt Register

This report provides details about the payment made and receipt issued after the payment of fees.

# 2.5.1.6 Cancellation Register

Cancellation register report provides the information about the total number of Fire NOC that are cancelled in a given interval. This report gives the clear idea about the details like building details, and applicant details, zone/ ward/ SI Ward, current owner and status about the Fire NOC.

### 2.5.2 KPIs

This refers to KPIs that should be captured for Fire NOC management.

### 2.5.2.1 Digital Adoption

Digital Adoption means attaining a state where an individual is capable enough to utilize an application, software, or tools to its fullest capacity or the potential to carry out a variety of digital processes. Digital adoption of Fire NOC can be measured in the following terms:

- % of citizens using digital channels for Fire NOC payment
- % of citizens using digital channels for accessing services
- % volume from different channels
- % of NOCs allocated within SLB

### 2.5.2.2 SLB Adherence

SLB Adherence means the number of applications processed by the ULB within SLB (time, escalation matrix) as determined by the rule or the law.





# 2.5.2.3 Bills to Demand Ratio

This means comparing the number of generated bills with respect to number of demands generated for the applied Fire NOC requests to account collections by the Fire NOC fees.

# 2.5.2.4 Fire NOC Approval Ratio

This means the number of total Fire NOCs issued in comparison to total number of applications received for Fire NOCs in an area.

### 2.5.2.5 Percentage of Receipts Issued within SLB

This means percentage of receipts issued within the agreed SLB parameters (time, priority, others as needed).

### 2.5.2.6 Collection Ratio

This means percentage of collections as per billing period, time and area.

### 2.5.2.7 Top and Least Performers

Top and Least Performers list provides information about the zones/wards who have highest and least collection ratios as well as bills to demand ratio in the ULB.





# Bibliography

- Earley, S. (2015, August 18). Why Information Taxonomy Must Represent the Landscape of the Business. Retrieved from www.earley.com: https://www.earley.com/insights/why-information-taxonomy-must-represent-landscape-business
- National Building Code Sectional Committee, CED 46. (2016). *National Building Code of India, Part 4 Fire & Life Safety.* Bureau of Indian Standards.
- Council of Architecture. (1972). Architects Act. Ministry of Education, Government of India. Retrieved from https://www.coa.gov.in/index1.php?lang=1&level=2&sublinkid=117&lid=130
- Ministry of Housing and Urban Affairs. (2016). *Model Building Bye laws*. Ministry of Housing and Urban Affairs.
- Ministry of Housing and Urban Affairs. (2016). *Model Building Bye-Laws.* Ministry of Housing and Urban Affairs. Retrieved from https://mohua.gov.in/upload/uploadfiles/files/Chap-7.pdf
- New Delhi Municipal Council. (2021). *Delhi Building Bye Laws*. Retrieved from New Delhi Municipal Council: https://dfs.delhigovt.nic.in/content/delhi-building-bye-law-related-fire
- Ministry of Housing and Urban Affairs. (2014). *Urban and Regional Development Plans Formulation and Implementation (URDPFI) Guidelines.* Ministry of Housing and Urban Affairs.
- Ministry of Home Affairs. (2019). Amendments In Building Bye-Laws To Improve Fire Safety. Rajya Sabha.
- Department of Electronices and Information Technology. (2016). *Information Technology* (*Preservation and Retention of Information by Intermediaries Providing Digital Locker Facilities*) *Rules, 2016.* Ministry Of Communications And Information Technology.





# Appendix

# Appendix 1 Sample Parameters and Specifications for Location

Attribute Name	Locational Specification	Data Type	Mandatory (Yes/No)
Address	House No, Building Name, Plot/Survey No, Street Name, Locality, Zone/Ward, City/Town, District, Region, State, Country, Pin code	Varchar (256)	No
Geo Location	Latitude, Longitude, Polygon	Numeric (9,6)	Yes
Other evidences	This can include Geo tagged images of Property, DDN, QR codes etc.		No

Address: The address of the property provides the particulars of the place as per the administrative boundaries or norms defined by the local governing body.

Geo Location: Geolocation is the identification or estimation of the real-world geographic location of property. This refers to the latitude and longitude coordinates of a particular location where property is located.

Digital Numbers: Property Numbers defined using scientific methods and often assigned with QR code for traceability and usability.